

Physical Education Grade 7

Integrated Resource Package 2006



Library and Archives Canada Cataloguing in Publication Data

Main entry under title:

Physical education grade 7: integrated resource package 2006

Also available on the Internet. ISBN: 978-0-7726-5685-8

1. Physical education and training – Curricula - British Columbia. 2. Physical education and training – Study and teaching (Middle School) – British Columbia. 3. Education, Elementary – Curricula – British Columbia. I. British Columbia. Ministry of Education.

GV365.5.C3P48 2007 372.86'04309711 C2007-960027-1

Copyright © 2006 Ministry of Education, Province of British Columbia.

Copyright Notice

No part of the content of this document may be reproduced in any form or by any means, including electronic storage, reproduction, execution, or transmission without the prior written permission of the Province.

Proprietary Notice

This document contains information that is proprietary and confidential to the Province. Any reproduction, disclosure, or other use of this document is expressly prohibited except as the Province may authorize in writing.

Limited Exception to Non-Reproduction

Permission to copy and use this publication in part, or in its entirety, for non-profit educational purposes within British Columbia and the Yukon, is granted to (a) all staff of BC school board trustees, including teachers and administrators; organizations comprising the Educational Advisory Council as identified by Ministerial Order; and other parties providing, directly or indirectly, educational programs to entitled students as identified by the *School Act*, R.S.B.C. 1996, c.412, or the *Independent School Act*, R.S.B.C. 1996, c.216, and (b) a party providing, directly or indirectly, educational programs under the authority of the Minister of the Department of Education for the Yukon Territory as defined in the Education Act, R.S.Y. 2002, c.61.

ACKNOWLEDGMENTS PREFACE Introduction to Physical Education K to 7 Suggested Timeframe _______12 CONSIDERATIONS FOR PROGRAM DELIVERY Strategies for Selecting Teams 31 Prescribed Learning Outcomes STUDENT ACHIEVEMENT Introduction41

Key Elements46Full-Scale Achievement Indicators47Movement Skills for Any Grade58Non-Locomotor Movement Skills59Locomotor Movement Skills63Manipulative Movement Skills69

Grade 7

TABLE OF CONTENTS

CLASSROOM ASSESSMENT MODEL	
Introduction	
Using the Classroom Assessment Model	81
Grade 7	
Learning Resources	
Learning Resources	95

any people contributed their expertise to this document. The Project Co-ordinator was Kristin Mimick of the Ministry of Education, working with other ministry personnel and our partners in education. We would like to thank all who participated in this process.

Physical Education K to 7 IRP Curriculum Review Team

David Erikson Trinity Western University

Dan Green School District No. 41 (Burnaby)
Marion Hunter School District No. 8 (Nelson)

Gerry Jones School District No. 73 (Kamloops-Thompson)

Debbie Keel School District No. 42 (Maple Ridge-Pitt Meadows)

Luanne Krawetz University of Victoria

Allison Leppard School District No. 62 (Sooke)

Sue MacDonald School District No. 57 (Prince George)

PHYSICAL EDUCATION K TO 7 IRP PILOT SITES

The following schools pilot tested the Physical Education K to 7 Response Draft from September to December 2005.

Kersley Elementary School District No. 28 (Quesnel)

Millstream Elementary School District No. 62 (Sooke)

John Stubbs Elementary School District No. 62 (Sooke)

Halfmoon Bay Elementary School District No. 46 (Sunshine Coast)

Thompson Elementary School District No. 38 (Richmond)

Physical Education K to 7 IRP Working Draft Team

The Ministry of Education would also like to acknowledge the contribution of School District No. 36 (Surrey) and its team for providing the initial working draft of learning outcomes and full-scale achievement indicators. This work provided the foundation for the Physical Education K to 7 Curriculum Revision Project.

Val Day
School District No. 39 (Vancouver)
Doug Gordon
School District No. 36 (Surrey)
Edith Guay
School District No. 36 (Surrey)
Art Uhl
School District No. 41 (Burnaby)
Tammy Wirick
School District No. 41 (Burnaby)
Glenn Young
School District No. 36 (Surrey)
University of British Columbia

his Integrated Resource Package (IRP) provides basic information teachers will require in order to implement Physical Education K to 7. Once fully implemented, it supersedes the 1995 Physical Education K to 7 IRP.

The information contained in this document is also available on the Internet at www.bced. gov.bc.ca/irp/irp.htm

The following paragraphs provide brief descriptions of the components of the IRP.

Introduction

The Introduction provides general information about Physical Education K to 7, including special features and requirements.

Included in this section are

- a rationale for teaching Physical Education K to 7 in BC schools
- the curriculum goals
- curriculum organizers (and suborganizers as applicable) — groupings for prescribed learning outcomes that share a common focus
- suggested timeframes for each grade
- a summary overview of the curriculum content.

Considerations for Program Delivery

This section of the IRP contains additional information to help educators develop their school practices and plan their program delivery to meet the needs of all learners.

Prescribed Learning Outcomes

This section contains the *prescribed learning outcomes*. Prescribed learning outcomes are the legally required content standards for the provincial education system. They define the required attitudes, skills, and knowledge for each subject. The learning outcomes are statements of what students are expected to know and be able to do by the end of the indicated grade.

STUDENT ACHIEVEMENT

This section of the IRP contains information about classroom assessment and measuring student achievement, including sets of full-scale achievement indicators for each prescribed learning outcome. Achievement indicators are statements that describe what students should be able to do in order to demonstrate that they fully meet the expectations set out by the prescribed learning outcomes. Achievement indicators are not mandatory; they are provided to assist teachers in assessing how well their students achieve the learning outcomes.

Also included in this section are key elements—descriptions of content that help determine the intended depth and breadth of the prescribed learning outcomes.

CLASSROOM ASSESSMENT MODEL

This section contains a series of assessment units that address clusters of learning outcomes organized by topic or theme. The units have been developed by BC teachers, and are provided to support classroom assessment. These units are suggestions only—teachers may use or modify the units to assist them as they plan for the implementation of this curriculum.

Each grade in the model contains an Assessment Overview Table intended to support teachers with their assessment practices, and the assessment units organized by topic—including the prescribed learning outcomes and a sequence of suggested assessment activities. Sample assessment instruments are also included for each grade.

LEARNING RESOURCES

This section contains general information on learning resources, and links to the titles, descriptions, and ordering information for the recommended learning resources in the Physical Education K to 7 Grade Collections.

GLOSSARY

The glossary defines selected terms used in this Integrated Resource Package.



Introduction

his Integrated Resource Package (IRP) sets out the provincially prescribed curriculum for Physical Education K to 7. The development of this IRP has been guided by the principles of learning:

- Learning requires the active participation of the student.
- People learn in a variety of ways and at different rates.
- Learning is both an individual and a group process.

In addition to these three principles, this document recognizes that British Columbia's schools include young people of varied backgrounds, interests, abilities, and needs. Wherever appropriate for this curriculum, ways to meet these needs and to ensure equity and access for all learners have been integrated as much as possible into the learning outcomes and achievement indicators.

The Physical Education K to 7 Integrated Resource Package (2006) is based on recommendations arising from

- the Physical Education Curriculum Review Report (November 2001)
- a project partner school district (2003-04)
- the Physical Education K to 7 Provincial Curriculum Review Team
- the Physical Education K to 7 Provincial Pilot Team.

Physical Education K to 7, in draft form, was available for public review and response from June through November, 2005. The draft of Physical Education K to 7 was also piloted in schools across BC. Feedback from educators, students, parents, and other educational partners informed the development of this IRP.

RATIONALE

The aim of Physical Education K to 7 is to provide opportunities for all students to develop knowledge, movement skills, and positive attitudes and behaviours that contribute to a healthy, active lifestyle.

There is an increasing awareness of the importance of providing children and youth with opportunities to participate in physical activities. An effective physical education program provides opportunities for all students to develop the knowledge and skills to participate regularly and safely in a variety of physical activities. Participation in a variety of physical activities helps students develop and refine

- non-locomotor movement skills
- · locomotor movement skills
- manipulative movement skills.

Participation in a variety of activities from across the following five activity categories enables students to develop knowledge, skills, and attitudes for attaining and maintaining an active lifestyle:

- · alternative environment activities
- dance
- games
- gymnastics
- individual and dual activities.

GOALS FOR PHYSICAL EDUCATION K TO 7

The following goals reflect and are represented in the prescribed learning outcomes for Physical Education K to 7 throughout each curriculum organizer:

- Students will have opportunities to participate daily in a variety of physical activities.
- Students will develop age-appropriate knowledge and skills for participating productively, safely, and responsibly in a range of physical activities.
- Students will develop the knowledge, skills, and attitudes that enable them to attain and maintain a healthy, active lifestyle.
- Students will develop an understanding of the value of a healthy, active lifestyle.

CURRICULUM ORGANIZERS

A curriculum organizer consists of a set of prescribed learning outcomes that share a common focus. The prescribed learning outcomes for Physical Education K to 7 progress in age-appropriate ways, and are grouped under the following curriculum organizers and suborganizers:

Curriculum Organizers and Suborganizers

ACTIVE LIVING

- Knowledge
- Participation

MOVEMENT SKILLS

SAFETY, FAIR PLAY, AND LEADERSHIP

Active Living

This curriculum organizer provides opportunities for students to develop knowledge and skills related to

- the physical and emotional benefits of regular participation in physical activity
- the importance of fuelling physical activity with healthy nutritional practices, appropriate water intake, and adequate sleep
- self-monitoring of personal exertion levels
- setting goals for an active lifestyle.

This curriculum organizer also contains prescribed learning outcomes that require students to participate daily in a wide variety of moderate to vigorous physical activities.

Movement Skills

In this curriculum organizer, students develop a range of movement skills necessary for efficient and effective participation in activities from all activity categories.

This curriculum organizer provides opportunities for students to

- develop effective movement skills through participation in physical activities from all activity categories
- develop specific non-locomotor movement skills through participation in physical activities from all activity categories
- develop specific locomotor movement skills through participation in physical activities from all activity categories
- develop specific manipulative movement skills through participation in physical activities from all activity categories.

Note that, from Kindergarten to grade 4, specific non-locomotor, locomotor, and manipulative movement skills are identified in the prescribed learning outcomes. These skills are specified for particular grades to ensure that they are taught and assessed, and to provide a foundation for the later grades where the skills are used in combinations, sequences, and new contexts.

At the same time, it is understood that movement skills are acquired over a number of years, and that teachers will continue to address various movement skills at multiple grades. For a complete listing of non-locomotor, locomotor, and manipulative movement skills addressed by the curriculum from Kindergarten to grade 7, see the table provided later in this Introduction.

Safety, Fair Play, and Leadership

This curriculum organizer helps students develop positive interpersonal behaviours through active involvement in a variety of physical activities in all activity categories. Students learn the importance of safety guidelines and practices for all forms of physical activity. They develop respect for self and others as they learn and practise the skills of cooperation, fair play, and leadership.

This curriculum organizer provides opportunities for students to develop knowledge and skills related to

- safe participation in a variety of physical activities in all activity categories
- working co-operatively and playing fairly with others when participating in physical activities
- acquiring leadership skills for participation in physical activities.

SUGGESTED TIMEFRAME

Provincial curricula are developed in accordance with the amount of instructional time recommended by the Ministry of Education for each subject area. Teachers may choose to combine various curricula to enable students to integrate ideas and make meaningful connections.

For Physical Education, the Ministry of Education recommends a time allotment of 10% of the total instructional time for each school year. The Physical Education curriculum for Kindergarten is based on approximately 45 to 50 hours of instructional time to allow flexibility to address local needs. For each of Grades 1 to 7, this estimate is approximately 90 to 100 hours per year.

Physical Education K to 7: Curriculum Organizers and Activity Categories



PHYSICAL EDUCATION K TO 7: AT A GLANCE

The aim of Physical Education K to 7

is to provide opportunities for all students to develop knowledge, movement skills, and positive attitudes and behaviours that contribute to a healthy, active lifestyle.

GOALS OF PHYSICAL EDUCATION K TO 7

- Students will have opportunities to participate daily in a variety of physical activities.
- Students will develop age-appropriate knowledge and skills for participating productively, safely, and responsibly in a range of physical activities.
- Students will develop the knowledge, skills, and attitudes that enable them to attain and maintain a healthy, active lifestyle.
- Students will develop an understanding of the value of a healthy, active lifestyle.

CURRICULUM ORGANIZERS

Active Living

Knowledge

- physical and emotional benefits of physical activity
- recognizing and monitoring safe exertion rates
- role of nutrition in physical activity and well-being
- knowledge of body changes resulting from physical activity
- goals for physical activity

Participation

 daily participation in moderate to vigorous, sustained physical activity

Movement Skills

- body and space awareness (e.g., personal and general space, balance)
- non-locomotor movement skills (e.g., creating shapes with body, push, swing)
- locomotor movement skills (e.g., walk, run, jump, hop, skip, slide, gallop)
- manipulative movement skills (e.g., carry, catch, dribble, roll, slide, strike with hand, strike with implement, throw, trap)

Safety, Fair Play, and Leadership

- knowledge of safety guidelines, procedures, and behaviours
- safe participation in all aspects of physical education
- warmup and cooldown
- fair play (e.g., encouraging others of all ability levels, following the leadership of others, respecting outcomes of activities, respecting diverse ability levels)
- leadership (e.g., peer helping, refereeing, setting up equipment, demonstrating skills)

ACTIVITY CATEGORIES

A balanced physical education program includes opportunities for students to participate in a variety of activities across the following five categories:

Alternative Environment Activities e.g., swimming

(e.g., swimming, skating, canoeing, hiking, snowshoeing)

Dance

(e.g., hip-hop, line dance, folk dance, ballroom, story dance, traditional Aboriginal dance)

Games

(e.g., chasing games, parachute games, soccer, badminton, shinny, hockey)

Gymnastics

(e.g., tumbling, rhythmic gymnastics, apparatus, balancing on benches)

Individual and Dual Activities

(e.g., juggling, stability balls, track and field, rope jumping, bowling, aerobics)

K to 7 Movement Skills

From Kindergarten to grade 4, specific non-locomotor, locomotor, and manipulative movement skills are identified in the prescribed learning outcomes. These skills are specified for particular grades to ensure that they are taught and assessed, and to provide a foundation for the later grades where the skills are used in combinations, sequences, and new contexts. However, it is understood that movement skills are acquired over a number of years, and that teachers will continue to address various movement skills at multiple grades.

The following is a complete listing of the non-locomotor, locomotor, and manipulative movement skills addressed by the curriculum from K to 7.

Non-Locomotor Movement Skills

movements performed "on-the-spot" without travelling across the floor or surface

- balance (1-point balance, 2-point balance, etc.; alone, with partner, in groups, with implements or equipment)
- create shapes with body (e.g., by bending, curling, pulling, pushing, stretching, and/or twisting)
- rock or sway
- step turn
- swing
- weight transfer

Locomotor Movement Skills

movement skills that incorporate travelling across the floor or surface (in a variety of directions, levels, and pathways; individually or in partners or groups, in various formations)

- body roll (log roll, shoulder roll)
- gallop or slide
- leap
- ready position
- run
- running jump
- skip
- travelling hop or jump
- two-foot stop (at conclusion of locomotor movement)
- walk

Manipulative Movement Skills

movement skills involving the control of objects such as balls primarily with the hands or feet; may also involve the use of specific implements such as racquets or bats

- carry an object
- dribble object with hands
- dribble object with feet
- kick
- one-handed catch
- one-handed throw (underhand or overhand)
- roll or slide an object
- pull or push an object
- strike object with hand
- strike object with implement
- trap object with feet

ACTIVITY CATEGORIES

A balanced physical education program includes opportunities for participation in a variety of indoor and outdoor activities from across the five activity categories that enable students to develop a range of non-locomotor, locomotor, and manipulative movement skills. The five activity categories are

- alternative environment activities
- dance
- games
- gymnastics
- individual and dual activities.

When selecting appropriate activities for students, teachers should consider their own expertise, available resources, and facilities within the school and community. For information about selecting activities in relation to the specific movement skills they help develop, refer to the table provided in the introduction to the Classroom Assessment Model, later in this IRP.

The following table lists examples of specific activities within each activity category. This table is neither prescriptive nor exhaustive—it is provided for informational purposes only, to assist educators in planning a balanced and varied Physical Education program. In addition, many activities relate to more than one activity category.

Activity Category	Examples of Specific Activities	
Alternative Environment Activities (generally performed outside the school grounds)	Aquatics	Land-Based • hiking • backpacking • rock climbing • orienteering • horseback riding • skateboarding, inline skating Snow- and Ice-Based • hockey, ringette • figure skating • synchronized skating • speed skating (short track, long track) • snow-shoeing • skiing (downhill, cross-country), snowboarding • sledding
Dance	Rhythmic and Creative • singing and clapping games • aerobic dance • interpretive dance • story dance, dance drama • thematic dance (e.g., Halloween, winter, May Day) Folk and Cultural • folk, square • traditional Aboriginal (e.g., paddle dance, chicken dance, Métis jig) • culture-specific (e.g., gumboot, Chinese ribbon dance, highland, kathakali)	Social Ine jive, swing hip-hop novelty dances (e.g., bird dance, bunny hop, conga, alley cat, macarena) Genre ballroom (e.g., waltz, foxtrot, tango, rhumba) modern jazz ballet tap

continued next page

Activity		
Category	Examples of Specific Activities	
5 ,	• •	
Games	Formative Games	Court and Field Games
	• locomotor movement skill games (e.g.,	• soccer
	freeze tag, partner tag, octopus tag, races,	• basketball
	hopscotch, skipping games)	touch football, rugby
	• manipulative movement skill games (e.g.,	broomballkickball
	throwing games, kicking games, tetherball, 4-square)	hockey (field, floor)
	 lead and follow games (e.g., Simon Says, 	• team handball
	follow the leader)	• lacrosse (field, box)
	• partner games, team games (e.g., relays)	• shinny
		• ultimate
	Innovative Games	
	creative or novel	Net and Wall Games
	co-operative challenges	• volleyball
	• parachute activities	• tennis
	• cultural games (e.g., shinny, la pétanque,	• badminton
	oba, korebe, snow snake)	• pickleball
	Bat and Ball Games	table tennishandball
	• softball, baseball, T-ball	• netball
	• cricket	• racquetball
	• rounders	• squash
Gymnastics	Educational Themes	Rhythmic Gymnastics
	• shape	• hoop
	• balance	• ball
	• weight transfer	• ribbon
	travelflight	scarveslummi sticks
	take off and land	- lullilli sticks
	spatial awareness	Apparatus (Artistic) Gymnastics
		• floor exercises
	Acrobatic	• parallel bars
	tumbling	• vault box
	• balancing	• rings
	mini-trampoline	balance beam and benches
Individual and	Athletics (Track and Field)	Training Programs
	• runs	• aerobics
Dual Activities	• jumps (e.g., high jump, long jump, triple	circuit training
	jump)	• cycling
	• throws (e.g., discus, shot put)	lap swimming
		medicine balls
	Combative	• pilates
	• martial arts (e.g., tai chi, tai bo, karate, judo)	• stability balls
	• self-defence	strength training walking power walking idealing
	wrestling	walking, power walking, jogging weight training and other everyise
	Manipulatives	 weight training and other exercise equipment
	• juggling	equipment
	• rope jumping	Target
	• footbag	• archery
	• hula hoop	• bocce
	• yo-yo	bowling (lawn, lane)
	disk golf	• curling
	rope climbing and hanging	• golf

PHYSICAL EDUCATION K TO 7: CONCEPTS

	Kindergarten	Grade 1	Grade 2	Grade 3
Active Living	benefits of regular participation in physical activity	benefits of regular participation in physical activity	personal benefits of regular participation in physical activity	benefits of regular participation in physical activity for the heart, lungs, muscles, and bones
		parts of the body involved in physical activity	how bodies respond to physical activity	
		choices that support physical activity		choices for being physically active
	importance of food as fuel for physical activity	importance of choosing healthy foods for physical activity	importance of food, water, and sleep for physical activity	healthy nutritional choices to support physical activity
	physical activities they enjoy	physical activities they do well	physical abilities they would like to develop	physical abilities of people they admire
	daily participation in physical activity	daily participation in physical activity	daily participation in physical activity	daily participation in physical activity
Movement Skills	movement in personal space	moving through general space	moving through space while changing directions	balancing
	non-locomotor movement skills including making shapes with body	non-locomotor movement skills such changing level of body positions	non-locomotor movement skills including rock and sway, swing, and step turn	
	locomotor movement skills including walk, run, jump or hop, body roll	locomotor movement skills including skip, gallop or slide, and two-foot stop	ready position for locomotor movement skills	locomotor movement skills including running jump and leap
	manipulative movement skills including slide/roll an object, carry an object, and two- handed throw	 manipulative movement skills including kick, two- handed catch with trapping against body, and strike a stationary object with an implement 	manipulative movement skills including one-handed underhand throw and two-handed catch without trapping against body	manipulative movement skills including pull or push an object, kick, trap object with foot, dribble object with hands
				sequences of non- locomotor and locomotor movement skills
Safety, Fair Play, and	safety guidelines for physical activity	importance of safety guidelines	safe behaviours	safe behaviours
Leadership	following rules and directions	following instruction and safety guidelines	following procedures and directions	respect and encouragement for others during physical activity
	working co- operatively with peers during physical activity	working co-operatively with peers during physical activity	respect for others during physical activity	leadership in physical activities

	Grade 4	Grade 5	Grade 6	Grade 7
Active Living	physical and emotional benefits of regular participation in physical activity	physical and emotional benefits of regular participation in physical activity	personal physical and emotional benefits of regular participation in physical activity physical	effects of regular participation in physical activity on quality of life
	major muscles used in physical activity	components of fitness—muscular strength and endurance, cardiovascular endurance, flexibility	relationship between components of fitness and regular participation in physical activity	
	monitoring exertion during physical activity		monitoring personal exertion in physical activity	assessing own heart rate
	relationship between nutrition and physical activity	relationship between nutrition and physical activity	nutritional considerations for physical activity	personal nutritional choices to support physically active lifestyle
	opportunities for physical activity in various settings	personal physical activity goals	personal goals for a physically active lifestyle	plan for meeting physical activity goals
	daily participation in physical activity	daily participation in physical activity to develop components of fitness	daily participation in physical activity to develop components of fitness	daily participation in physical activity to support personal goals
Movement Skills	moving through space while adjusting speed, force, level, pathway, and direction	phases of movement (ready position, movement, follow through)	practising a variety of non-locomotor, locomotor, and manipulative movement skills	applying learned non- locomotor, locomotor, and manipulative movement skills to new physical activities
	manipulative movement skills including one-handed catch and throw, striking with hand or implement, and dribble with feet	 sending objects in predictable settings receiving objects at varying speeds and levels 	 offensive and defensive strategies manipulative movement skills including send and receive a variety of objects in predictable settings 	manipulative movement skills including send and receive a variety of objects in predictable and unpredictable settings
	sequences of non- locomotor, locomotor, and manipulative movement skills	sequences of non- locomotor, locomotor, and manipulative movement skills	combining learned non- locomotor, locomotor, and manipulative movement skills to create new challenges or games	sequences of non- locomotor, locomotor, and manipulative movement skills with qualities of movement
Safety, Fair Play, and Leadership	safe participation in physical activity	safe use of equipment and facilitiesimportance of warmup and cooldown activities	safe procedures for specific physical activities	safe procedures for specific physical activities
	principles of fair play	fair play in physical activity	modelling fair play	modelling fair play in all physical activities
	leadership roles in physical activities	leadership opportunities in physical activity	respecting individual differences and abilities during physical activity	contributing to a positive climate for physical activity



Considerations for Program Delivery

his section of the IRP contains additional information to help educators develop their school practices and plan their program delivery to meet the needs of all learners.

Included in this section is information about

- Alternative Delivery policy
- addressing local contexts
- involving parents and guardians
- establishing a positive classroom climate
- confidentiality
- inclusion, equity, and accessibility
- working with the school and community
- connections to other curricula
- working with the Aboriginal community
- information and communications technology
- copyright
- addressing students' developmental levels
- safety
- creating movement sequences
- incorporating music in physical activity
- strategies for selecting teams
- planning considerations.

ALTERNATIVE DELIVERY POLICY

The Alternative Delivery policy does not apply to Physical Education K to 7.

The Alternative Delivery policy outlines how students, and their parents or guardians, in consultation with their local school authority, may choose means other than instruction by a teacher within the regular classroom setting for addressing prescribed learning outcomes contained in the Health curriculum organizer of the following curriculum documents:

- Health and Career Education K to 7, and Personal Planning K to 7 Personal Development curriculum organizer (until September 2008)
- Health and Career Education 8 and 9
- Planning 10

The policy recognizes the family as the primary educator in the development of children's attitudes, standards, and values, but the policy still requires that all prescribed learning outcomes be addressed and assessed in the agreed-upon alternative manner of delivery.

It is important to note the significance of the term "alternative delivery" as it relates to the Alternative Delivery policy. The policy does not permit schools to omit addressing or assessing any of the prescribed learning outcomes within the health and career education curriculum. Neither does it allow students to be excused from meeting any learning outcomes related to health. It is expected that students who arrange for

alternative delivery will address the health-related learning outcomes and will be able to demonstrate their understanding of these learning outcomes.

For more information about policy relating to alternative delivery, refer to www.bced.gov.bc.ca/policy/

Addressing Local Contexts

The Physical Education K to 7 curriculum includes opportunities for individual teacher and student choice in specific activities to meet certain learning outcomes. This flexibility allows educators to plan their programs to meet the particular requirements of their students and to respond to local contexts. It may be appropriate to incorporate student input when selecting relevant activities.

INVOLVING PARENTS AND GUARDIANS

The family is the primary educator in the development of students' attitudes and values. The school plays a supportive role by focussing on the prescribed learning outcomes in the Physical Education K to 7 curriculum. Parents and guardians can support, enrich, and extend the curriculum at home.

It is highly recommended that schools inform parents and guardians about the Physical Education K to 7 curriculum, and teachers (along with school and district administrators) may choose to do so by

- informing parents/guardians and students of the prescribed learning outcomes for the subject by sending home class letters, providing an overview during parent-teacher interviews, etc.
- responding to parent and guardian requests to discuss unit plans, learning resources, etc.

ESTABLISHING A POSITIVE CLASSROOM CLIMATE

Teachers are responsible for setting and promoting a classroom climate in which students feel comfortable learning about and discussing topics in Physical Education K to 7. The following are some guidelines that may help educators establish and promote a positive classroom climate.

 Establish clear ground rules for class activities that demonstrate respect and encouragement for diverse ability levels. Encourage a classroom climate that enables students to relate to one another in positive, respectful, and supportive ways.

- Become familiar with
 - relevant legislation (e.g., Human Rights Code; Child, Family and Community Services Act)
 - relevant initiatives (e.g., Safe, Caring and Orderly Schools: A Guide and Diversity in BC Schools: A Framework)
 - provincial and district policies and protocols concerning topics such as disclosure related to child abuse and/or neglect, and protection of privacy.

Further information about these policies and initiatives is available online:

BC Handbook for Action on Child Abuse and Neglect www.mcf.gov.bc.ca/child_protection/ pdf/handbook_action_child_abuse.pdf

Safe, Caring and Orderly Schools www.bced.gov.bc.ca/sco/

Diversity in BC Schools: A Framework www.bced.gov.bc.ca/diversity/diversity_framework.pdf

Human Rights Code www.qp.gov.bc.ca/statreg/stat/H/96210_01.htm

Child, Family and Community Services Act www.qp.gov.bc.ca/statreg/stat/C/96046_01.htm

- Activities and discussion related to some of the topics in Physical Education K to 7 may evoke an emotional response from individual students.
 Inform an administrator or counsellor when any concern arises, and ensure students know where to go for help and support.
- Ensure that any external groups or organizations making a presentation to students have met the district's guidelines for presenting. There should be a direct relationship between the content of the presentation and the prescribed learning outcomes. Review any materials they may use, especially handouts, for appropriateness.

Physical Education teachers may sometimes find it necessary to use physical touch in the course instruction for the purpose of helping students perform techniques correctly and safely during participation in physical education activities. Recognizing that teachers may feel vulnerable to the possibility of misunderstanding and public censure regarding this aspect of Physical Education instruction, teachers are encouraged to consult with administrators and district

personnel regarding district policies and professional guidelines for Physical Education instruction.

When establishing guidelines for this aspect of Physical Education instruction, teachers and administrators may wish to consider the following points:

- Talk to students about the purpose of touching in the context of Physical Education instruction and how it contributes to learning (e.g., correct technique, student safety).
- Encourage students to talk to their Physical Education teacher if touch makes them uncomfortable.
- Learn to read students' non-verbal cues.
- Wherever possible, teachers should use their own body in Physical Education demonstrations.
- Always ask a student for permission before using touch in Physical Education instruction. Never use touch in Physical Education instruction without the student's permission.
- Never use touch in Physical Education instruction unless others are present and watching.

CONFIDENTIALITY

The Freedom of Information and Protection of Privacy Act (FOIPPA) applies to students, to school districts, and to all curricula. Teachers, administrators, and district staff should consider the following:

- Be aware of district and school guidelines regarding the provisions of FOIPPA and how it applies to all subjects, including Physical Education K to 7.
- Do not use students' Personal Education Numbers (PEN) on any assignments that students wish to keep confidential.
- Ensure students are aware that if they disclose personal information that indicates they are at risk for harm, then that information cannot be kept confidential.
- Inform students of their rights under FOIPPA, especially the right to have access to their own personal information in their school records. Inform parents of their rights to access their children's school records.
- Minimize the type and amount of personal information collected, and ensure that it is used only for purposes that relate directly to the reason for which it is collected.
- Inform students that they will be the only ones recording personal information about themselves unless they, or their parents, have consented to teachers collecting that information from other people (including parents).
- Provide students and their parents with the reason(s) they are being asked to provide personal

information in the context of the Physical Education K to 7 curriculum.

- Inform students and their parents that they can ask the school to correct or annotate any of the personal information held by the school, in accordance with Section 29 of FOIPPA.
- Ensure students are aware that their parents may have access to the schoolwork they create only insofar as it pertains to students' progress.
- Ensure that any information used in assessing students' progress is up-to-date, accurate, and complete.

For more information about confidentiality, refer to www.mser.gov.bc.ca/privacyaccess/

INCLUSION, EQUITY, AND ACCESSIBILITY FOR ALL LEARNERS

British Columbia's schools include young people of varied backgrounds, interests, and abilities. The Kindergarten to grade 12 school system focusses on meeting the needs of all students. When selecting specific topics, activities, and resources to support the implementation of Physical Education K to 7, teachers are encouraged to ensure that these choices support inclusion, equity, and accessibility for all students. In particular, teachers should ensure that classroom instruction, assessment, and resources reflect sensitivity to diversity and incorporate positive role portrayals, relevant issues, and themes such as inclusion, respect, and acceptance.

Government policy supports the principles of integration and inclusion of students who have English as a second language and of students with special needs. Most of the suggested assessment activities in this IRP can be used with all students, including those with special and/or ESL needs. Some strategies may require adaptations to ensure that those with special and/or ESL needs can successfully achieve the prescribed learning outcomes.

Some students with special needs may require program adaptation or modification to facilitate their achievement of the learning outcomes identified in this IRP.

Adapted Programs

An adapted program addresses the learning outcomes of the prescribed curriculum but provides adaptations to selected learning outcomes. These adaptations may include alternative formats for resources, instructional strategies, and assessment procedures.

Adaptations may also be made in areas such as skill sequence, pacing, methodology, materials, technology, equipment, services, and setting. Students on adapted programs are assessed using the curriculum standards and can receive full credit.

The following are examples of strategies that may help students with special needs succeed:

- Adapt the task by simplifying or substituting skills, maintaining the integrity of the intended activity/outcome.
- Adapt the task by changing the complexity.
- Adapt the rules and scoring systems (e.g., allow kicking instead of throwing).
- Adapt the equipment (e.g., smaller, softer, or lighter equipment) or the setting (indoors instead of outdoors).
- Provide opportunities for more practice, extra time, or extension of learning.
- Adapt evaluation criteria to accommodate individual student needs.
- Adapt the number of activities the student is expected to complete.
- Increase the amount of learning assistance.
- Adapt the expectation of how student is to respond to the instruction.
- Adapt the extent to which a student is actively involved in the activity.

Modified Programs

A modified program has learning outcomes that are substantially different from the prescribed curriculum and specifically selected to meet the student's special needs. A student on a modified program is assessed in relation to the goals and objectives established in the student's IEP.

The following are examples of strategies that may help students on modified programs:

- Specify personal support (by peers or teacher assistants, for example).
- Set individualized goals that consider prescribed outcomes but are developed to suit the student's special needs.
- Modify activities by providing parallel ones for students with unique needs.

For more information about resources and support for students with special needs, refer to www.bced.gov.bc.ca/specialed/

For more information for ESL students, refer to www.bced.gov.bc.ca/esl/

WORKING WITH THE SCHOOL AND COMMUNITY

This curriculum addresses a wide range of skills and understandings that students are developing in other areas of their lives. It is important to recognize that learning related to this curriculum extends beyond the classroom.

School, district, and province-wide initiatives—such as Action Schools! BC, co-curricular and community sports teams, community recreation facilities—support and extend learning in Physical Education K to 7. Community organizations may also support the curriculum by providing facilities, locally developed learning resources, guest speakers, and workshops. Teachers may wish to draw on the expertise of these community organizations and members.

At the same time, bringing outside resource people into the classroom is an effective way of reinforcing content, emphasizing and practising listening skills, exposing students to different points of view, providing opportunities for discussion and debate, providing a departure point for writing, and making learning more concrete and relevant. A panel discussion also provides an opportunity for several viewpoints on an issue to be presented at the same time.

Guest speakers and instructors relevant for Physical Education K to 7 include professional and community athletes, coaches, health care professionals, counsellors, and other content experts.

To help achieve a successful guest speaker activity, consider the following:

- Determine the nature of the presentation (e.g., demonstration, activity, question-and-answer). Ensure the guest speakers are clear about their purpose, the structure, and the time allotted. Also ensure that guests understand the skill and developmental levels of students. Review any materials and check any equipment they may use for appropriateness.
- Be aware of any district guidelines for external presenters, and ensure that guests have met these guidelines.
- Where appropriate, have students take responsibility for contacting the guest(s) beforehand and making any logistical arrangements.

CONNECTIONS TO OTHER CURRICULA

In the elementary years in particular, learning and instruction often takes place in an integrated manner and do not always stay within the boundaries of a particular subject area. Teachers may look for ways to connect learning in physical education with any or

all of the following provincially prescribed curricula:

- dance
- health and career education—role of physical activity in a balanced, healthy lifestyle; importance of balancing food and physical activity; safety and injury prevention; conflict resolution
- science—human body systems (grade 5)
- social studies—group processes and teamwork, leadership.

Whatever the approach used to facilitate connections among these subject areas, it is important to maintain the integrity of each individual discipline, and ensure that all prescribed learning outcomes are addressed.

All current provincial curricula are available online at www.bced.gov.bc.ca/irp/irp.htm

WORKING WITH THE ABORIGINAL COMMUNITY

The Ministry of Education is dedicated to ensuring that the cultures and contributions of Aboriginal peoples in BC are reflected in all provincial curricula. To address these topics in the classroom in a way that is accurate and that respectfully reflects Aboriginal concepts of teaching and learning, teachers are strongly encouraged to seek the advice and support of local Aboriginal communities. As Aboriginal communities are diverse in terms of language, culture, and available resources, each community will have its own unique protocol to gain support for integration of local knowledge and expertise. To begin discussion of possible instructional and assessment activities, teachers should first contact Aboriginal education co-ordinators, teachers, support workers, and counsellors in their district who will be able to facilitate the identification of local resources and contacts such as elders, chiefs, tribal or band councils, Aboriginal cultural centres, Aboriginal Friendship Centres, and Métis or Inuit organizations.

In addition, teachers may wish to consult the various Ministry of Education publications available, including the "Planning Your Program" section of the resource, *Shared Learnings*. This resource was developed to help all teachers provide students with knowledge of, and opportunities to share experiences with, Aboriginal peoples in BC.

For more information about these documents, consult the Aboriginal Education web site: www.bced.gov.bc.ca/abed/welcome.htm

INFORMATION AND

COMMUNICATIONS TECHNOLOGY

The study of information and communications technology is increasingly important in our society. Students need to be able to acquire and analyse information, to reason and communicate, to make informed decisions, and to understand and use information and communications technology for a variety of purposes. Development of these skills is important for students in their education, their future careers, and their everyday lives.

Literacy in the area of information and communications technology can be defined as the ability to obtain and share knowledge through investigation, study, instruction, or transmission of information by means of media technology. Becoming literate in this area involves finding, gathering, assessing, and communicating information using electronic means, as well as developing the knowledge and skills to use and solve problems effectively with the technology. Literacy also involves a critical examination and understanding of the ethical and social issues related to the use of information and communications technology.

COPYRIGHT AND RESPONSIBILITY

Copyright is the legal protection of literary, dramatic, artistic, and musical works; sound recordings; performances; and communications signals. Copyright provides creators with the legal right to be paid for their work and the right to say how their work is to be used. There are some exceptions in the law (i.e., specific things permitted) for schools but these are very limited, such as copying for private study or research. The copyright law determines how resources can be used in the classroom and by students at home.

In order to respect copyright it is necessary to understand the law. It is unlawful to do the following, unless permission has been given by a copyright owner:

- photocopy copyrighted material to avoid purchasing the original resource for any reason
- photocopy or perform copyrighted material beyond a very small part—in some cases the copyright law considers it "fair" to copy whole works, such as an article in a journal or a photograph, for purposes of research and private study, criticism, and review
- show recorded television or radio programs to students in the classroom unless these are cleared for copyright for educational use (there are exceptions such as for news and news commentary taped within one year of broadcast that by law have record-keeping requirements—see the web site at the end of this section for more details)

- photocopy print music, workbooks, instructional materials, instruction manuals, teacher guides, and commercially available tests and examinations
- show videos at schools that are not cleared for public performance
- perform music or do performances of copyrighted material for entertainment (i.e., for purposes other than a specific educational objective)
- copy work from the Internet without an express message that the work can be copied.

Permission from or on behalf of the copyright owner must be given in writing. Permission may also be given to copy or use all or some portion of copyrighted work through a licence or agreement. Many creators, publishers, and producers have formed groups or "collectives" to negotiate royalty payments and copying conditions for educational institutions. It is important to know what licences are in place and how these affect the activities schools are involved in. Some licences may also have royalty payments that are determined by the quantity of photocopying or the length of performances. In these cases, it is important to assess the educational value and merits of copying or performing certain works to protect the school's financial exposure (i.e., only copy or use that portion that is absolutely necessary to meet an educational objective).

It is important for education professionals, parents, and students to respect the value of original thinking and the importance of not plagiarizing the work of others. The works of others should not be used without their permission.

For more information about copyright, refer to www.cmec.ca/copyright/indexe.stm

Addressing Students' Developmental Levels

When structuring a physical education program to meet the needs of all learners, educators should consider students' psychomotor, cognitive, and affective developmental levels. To that end, the tables on the following pages describe the characteristics of students at three developmental levels, and the types of physical activities that typically are appropriate for students at each level.

These tables illustrate a continuum of learning through which students typically progress at predictable ages; however, it is understood that there are variations among individual students.

DEVELOPMENTAL LEVEL 1 (APPROXIMATELY AGES 5-7, GRADES K-2)

Characteristics and Interests	Program Guidelines
	sychomotor Domain
Noisy, constantly active, egocentric, exhibitionistic. Imitative and imaginative. Want attention.	Include vigorous games and stunts, games with individual roles (hunting, dramatic activities, story plays), and a few games or relays.
Large muscles more developed; game skills not developed.	Challenge with varied movement. Develop specialized skills of throwing, catching, and bouncing balls.
Naturally rhythmic.	Use music and rhythm with skills. Provide creative rhythms, folk dance, and singing movement songs.
May become suddenly tired but soon recover.	Use activities of brief duration. Provide short rest periods or intersperse physically demanding activities with less vigorous ones.
Hand-eye co-ordination developing.	Give opportunity to handles different objects, such as balls, beanbags, and hoops.
Perceptual abilities maturing.	Give practice in balance—unilateral, bilateral, and cross-lateral movements.
Pelvic tilt can be pronounced.	Give attention to posture problems. Provide abdominal strengthening activities.
	Cognitive Domain
Short attention span.	Change activity often. Give short explanations.
Interested in what the body can do. Curious.	Provide movement experiences. Pay attention to educational movement.
Want to know. Often ask <i>why</i> about movement.	Explain reasons for various activities and the basis of movement.
Express individual views and ideas.	Allow children time to be creative. Expect problems when children are lined up and asked to perform the same task.
Begin to understand the idea of teamwork.	Plan situations that require group co-operation. Discuss the importance of such.
Sense of humour expands.	Insert some humour in the teaching process.
Highly creative.	Allow students to try new different ways of performing activities; sharing ideas with friends encourages creativity.
	Affective Domain
No gender differences in interests.	Set up same activities for boys and girls.
Sensitive and individualistic; self-concept very important.	Teach taking turns, sharing, and learning to win, lose, or be caught gracefully.
Accept defeat poorly. Like small-group activity.	Use entire class group sparingly. Break into smaller groups.
Sensitive to feelings of adults. Like to please teacher.	Give frequent praise and encouragement.
Can be reckless.	Stress and tumbling.
Enjoy rough-and-tumble activity.	Include rolling, dropping to the floor, and so on, in both introductory and program activities. Stress simple stunts and tumbling.
Seek personal attention.	Recognize individuals through both verbal and non-verbal means. See that all have a chance to be the centre of attention.
Love to climb and explore play environments.	Provide play materials, games, and apparatus for strengthening large muscles (e.g., climbing towers, climbing ropes, jump ropes, miniature Challenge Courses, and turning bars).

(Table reproduced from *Dynamic Physical Education for Elementary School Children, Canadian Edition*, Pangrazi and Gibbons, 2003, Pearson Education Canada. Reproduced with permission by Pearson Canada.)

DEVELOPMENTAL LEVEL 2 (APPROXIMATELY AGES 8-9, GRADES 3-4)

Characteristics and Interests	Program Guidelines
P	sychomotor Domain
Capable of rhythmic movement.	Continue creative rhythms, singing movement songs, and folk dancing.
Improved eye-hand and perceptual-motor co-ordination.	Give opportunity for manipulative hand apparatus. Provide movement experience and practice in perceptual-motor skills (right and left, unilateral, bilateral, and cross-lateral movements).
More interest in sports.	Begin introductory sport and related skills and simple lead-up activities.
Sport-related skill patterns mature in some cases.	Emphasize practice in these skill areas through simple ball games, stunts, and rhythmic patterns.
Developing interest in fitness.	Introduce some of the specialized fitness activities to grade 3.
Reaction time slow.	Avoid highly organized ball games that require and place a premium on quickness and accuracy.
	Cognitive Domain
Still active but attention span longer. More interest in group play.	Include active big-muscle program and more group activity. Begin team concept in activity and relays.
Curious to see what they can do. Love to be challenged and will try anything.	Offer challenges involving movement problems and more critical demands in stunts, tumbling, and apparatus work. Emphasize safety and good judgment.
Interest in group activities; ability to plan with others developing.	Offer group activities and simple dances that involve co-operation with a partner or a team.
	Affective Domain
Like physical contact and belligerent games.	Include dodging games and other active games, as well as rolling stunts.
Developing more interest in skills. Want to excel.	Organize practice in a variety of throwing, catching, and moving skills, as well as others.
Becoming more conscious socially.	Teach need to abide by rules and play fairly. Teach social customs and courtesy in rhythmic areas.
Like to perform well and to be admired for accomplishments.	Begin to stress quality. Provide opportunity to achieve.
Essentially honest and truthful.	Accept children's word. Give opportunity for trust in game and relay situations.
Do not lose willingly.	Provide opportunity for children to learn to accept defeat gracefully and to win with humility.
Gender difference still of little importance.	Avoid separation of genders in any activity.

(Table reproduced from *Dynamic Physical Education for Elementary School Children, Canadian Edition, Pangrazi* and Gibbons, 2003, Pearson Education Canada. Reproduced with permission by Pearson Canada.)

DEVELOPMENTAL LEVEL 3 (APPROXIMATELY AGES 10-12, GRADES 5-7)

Characteristics and Interests	Program Guidelines						
Psychomotor Domain							
Steady growth. Girls often grow more rapidly than boys.	Continue vigorous program to enhance physical development.						
Muscular co-ordination and skills improving. Interested in learning detailed techniques.	Continue emphasis on teaching skills through drills, lead-up games, and free practice periods. Emphasize correct form.						
Differences in physical capacity and skill development.	Offer flexible standards so all find success. In team activities, match teams evenly so individual skill levels are less apparent.						
Posture problems may appear.	Include posture correction and special posture instruction; emphasize effect of body carriage on self-concept.						
Grade six girls may show signs of maturity; may not wish to participate with the boys in all activities.	Have consideration for their problems. Encourage participation on limited basis, if necessary.						
Grade six boys are rougher and stronger.	Keep genders together for skill development but separate for competition in certain rougher activities.						
	Cognitive Domain						
Want to know rules of game.	Include instruction on rules, regulations, and traditions.						
Knowledgeable about and interest in sport and game strategy.	Emphasize strategy, as opposed to merely performing a skill without concern for context.						
Question the relevance and importance of various activities.	Explain regularly the reasons for performing activities and learning various skills.						
Desire information about the importance of physical fitness and health-related topics.	Include in lesson plans brief explanations of how various activities enhance growth and development.						
	Affective Domain						
Enjoy team and group activity. Competitive urge strong.	Include many team games, relays, and combatives.						
Much interest in sports and sport-related activities	Offer a variety of sports in season, with emphasis on lead-up games.						
Little interest in the opposite gender. Some antagonism may arise.	Offer co-educational activities with emphasis on individual differences of all participants, regardless of gender.						
Acceptance of self-responsibility. Strong increase in drive toward independence.	Provide leadership and followership opportunities on a regular basis. Involve students in evaluation procedures.						
Intense desire to excel both in skill and in physical capacity.	Stress physical fitness. Include fitness and skill surveys both to motivate and to check progress.						
Fair play a concern for both teachers and students.	Establish and enforce fair rules. With enforcement include an explanation of the need for rules and co-operation if games are to exist.						
Peer group important. Want to be part of the gang.	Stress group co-operation in play and among teams. Rotate team positions as well as squad makeup.						

(Table reproduced from *Dynamic Physical Education for Elementary School Children, Canadian Edition, Pangrazi and Gibbons, 2003, Pearson Education Canada. Reproduced with permission by Pearson Canada.)*

SAFETY

Educators should keep the following safety guidelines in mind for physical education classes:

- Incorporate appropriate warmup and cooldown in all activities, and stress with students the importance of warmup and cooldown for physical safety.
- Establish guidelines for appropriate clothing, footwear, jewellery, and hair for physical activity.
- Reinforce rules and acceptable behaviour for staying within boundaries, using equipment, and protective equipment (e.g., helmets) for all physical activities.
- Establish procedures for stopping and starting activities on a signal.
- Ensure students are familiar with rules and guidelines for using any new equipment.
- Enlist the support of other teachers, parent volunteers, or older students to act as spotters for students during activities such as gymnastics.
- Ensure students are aware of procedures for responding to emergencies.

A number of resources are available in relation to safety guidelines for physical education, both general and for specific activities. One such resource is Saskatchewan's *Safety Guidelines for Policy Development*, 1998.

This resource is available online at www.sasked.gov.sk.ca/docs/physed/safe/index.html

CREATING MOVEMENT SEQUENCES

The prescribed learning outcomes for Physical Education K to 7 provides students with a variety of opportunities to apply learned movement skills by creating sequences. Sequences of movement skills can involve activities from any of the activity categories—alternative environment, dance, games, gymnastics, or individual and dual activities.

Creating sequences can be done individually, but offers an extra co-operative and collaborative dimension when done in partners or groups.

While there are many possible models for a creative process of creating movement skill sequences, teachers may wish to consider the following steps:

- brainstorming and selecting a focus for the sequence (e.g., a theme, a musical stimulus)
- exploring movement possibilities

- selecting specific movement skills
- practising and refining individual movement skills
- organizing and ordering movement skills into a sequence with a specific form (e.g., ABBA, ABC, beginning-middle-end)
- practising and refining the sequence
- presenting the sequence (e.g., for peer feedback for teacher assessment)
- self-assessment and reflection.

INCORPORATING MUSIC IN PHYSICAL ACTIVITY

Many physical activities from all five activity categories can benefit from the incorporation of music. Music is particularly valuable where skills are done in sequences, or where a particular rhythm or tempo is required.

It may sometimes be appropriate to allow students to select their own music for use in physical education classes. When doing so, teachers should review students' selections to ensure that material is appropriate.

STRATEGIES FOR SELECTING TEAMS

One challenge facing Physical Education teachers is how to facilitate the selection of partners and teams in a manner that is equitable and inclusive of all students. The following are some suggestions for ways of selecting groups and teams in Physical Education activities:

- line up tallest to shortest then alternate
- line up in order of their birthdays
- slips of paper or crafts sticks with students' names and pick randomly
- pick playing cards and assign by suit, colour, or number; alternatively use numbered or colourcoded sticks, index cards, etc.
- pre-selected teams
- rotate teams/partners a few times within the class
- teacher selected, especially when the teacher knows students' skill levels—this models ways to pick teams fairly; students also learn that it's more fun when teams are evenly matched.

Whatever the procedure used to select teams, establish class guidelines with students about socially responsive and fair play behaviour.

PLANNING CONSIDERATIONS

The table on the following page provides a general outline to assist teachers in preparing to teach physical education at any grade.

	PLANNING			
Objective	Select the appropriate prescribed learning outcomes, ideally including learning from each curriculum organizer: Active Living, Movement Skills, and Safety, Fair Play, and Leadership.			
Activity	Select a specific activity to teach the concept. Over the course of the year, use a variety of indoor and outdoor activities representing each activity category: alternative environment activities, dance, games, gymnastics, and individual and dual activities. (For suggestions on the types of activities that can be used to develop specific movement skills, see the table provided later in this section of the IRP.)			
Assessment	Identify the criteria (use the achievement indicators for each learning outcome as a starting point for identifying criteria) that will describe what students should be able to demonstrate by the end of the activity or series of activities.			
	Identify appropriate tools or methods to gather information about student learning. Assessment can be ongoing throughout and/or summative at the conclusion.			
Facility	Choose possible location(s) for the activities: indoor or outdoor, school location or community location (e.g., classroom, gymnasium, multipurpose room, schoolyard; community facilities such as recreation centres, swimming pools, parks, skating rinks).			
Equipment	Identify as required. Identify any safety concerns for the selected equipment.			
	Delivery			
Free Play	Once students have changed (as applicable), allow a few minutes of time for free play with selected equipment until the entire class assembles.			
Opening and Warmup	Choose an entry activity that introduces or reviews the skills or concepts to be taught. Select warmup activities that warm up the specific muscles and joints used later (e.g., dynamic stretches, running on the spot, sprints, tag, follow-the-leader, free dance, activities to music). Opening and warmup activities can also be used as opportunities for students to engage in moderate to vigorous activity to increase their heart rates. A warmup should take approximately three to six minutes regardless of the length of the overall activity.			
Skill Exploration and Development	Teach new skills and concepts, using a variety of techniques; provide practice activities to emphasize skill development. Emphasize safety considerations as applicable. Skill development may progress from individual to partner and/or group activities.			
Practice and Application	Select activities to enable students to apply knowledge, skills, and tactics in a number of different ways (e.g., in pairs and teams, using specific equipment, creating sequences, creating new rules and adaptations, activity stations, performance). Application should emphasize opportunities for all students to participate and practise their skills, rather than on focusing solely on competitive games using the standard rules.			
Closure and Cooldown	Choose activities to extend learning and check for understanding of all students through demonstrating, questioning, inquiry, or explanation. Closing activities should take place at the same time as cooldown activities (e.g., stretches, walking) that help students return their heart rates to normal and prepare them to focus on the next activity. Cooldown activities should take approximately three to six minutes regardless of the length of the overall activity.			



Prescribed Learning Outcomes

rescribed learning outcomes are content standards for the provincial education system; they are the prescribed curriculum. Clearly stated and expressed in measurable and observable terms, learning outcomes set out the required attitudes, skills, and knowledge—what students are expected to know and be able to do—by the end of the specified subject and grade.

Schools have the responsibility to ensure that all prescribed learning outcomes in this curriculum are addressed; however, schools have flexibility in determining how delivery of the curriculum can best take place.

It is expected that student achievement will vary in relation to the learning outcomes. Evaluation, reporting, and student placement with respect to these outcomes are dependent on the professional judgment and experience of teachers, guided by provincial policy.

Prescribed learning outcomes for Physical Education K to 7 are presented by grade and by curriculum organizer and suborganizer, and are coded alphanumerically for ease of reference; however, this arrangement is not intended to imply a required instructional sequence.

Wording of Prescribed Learning Outcomes

All learning outcomes complete the stem, "It is expected that students will"

When used in a prescribed learning outcome, the word "including" indicates that any ensuing item must be addressed. Lists of items introduced by the word "including" represent a set of minimum requirements associated with the general requirement set out by the outcome. These lists are not necessarily exhaustive, however; teachers may choose to address additional items that also fall under the general requirement set out by the outcome.

Conversely, the abbreviation "e.g.," (for example) in a prescribed learning outcome indicates that the ensuing items are provided for illustrative purposes or clarification, and are **not required**. Presented in parentheses, the list of items introduced by "e.g.," is neither exhaustive nor prescriptive, nor is it put forward in any special order of importance or priority. Teachers are free to substitute items of their own choosing that they feel best address the intent of the learning outcome.

Domains of Learning

Prescribed learning outcomes in BC curricula identify required learning in relation to one or more of the three domains of learning: cognitive, psychomotor, and affective. The following definitions of the three domains are based on Bloom's taxonomy.

The **cognitive domain** deals with the recall or recognition of knowledge and the development of intellectual abilities. The cognitive domain can be further specified as including three cognitive levels: knowledge, understanding and application, and higher mental processes. These levels are determined by the verb used in the learning outcome, and illustrate how student learning develops over time.

- *Knowledge* includes those behaviours that emphasize the recognition or recall of ideas, material, or phenomena.
- Understanding and application represents a
 comprehension of the literal message contained
 in a communication, and the ability to apply an
 appropriate theory, principle, idea, or method to a
 new situation.
- Higher mental processes include analysis, synthesis, and evaluation. The higher mental processes level subsumes both the knowledge and the understanding and application levels.

The **affective domain** concerns attitudes, beliefs, and the spectrum of values and value systems.

The **psychomotor domain** includes those aspects of learning associated with movement and skill demonstration, and integrates the cognitive and affective consequences with physical performances.

Domains of learning and cognitive levels also form the basis of the Assessment Overview Tables provided for each grade in the Classroom Assessment Model.



Prescribed Learning Outcomes

Grade 7

Grade 7

It is expected that students will:

ACTIVE LIVING

Knowledge

- A1 relate the effects of regular participation in a variety of types of physical activities to quality of life (e.g., stress reduction, prevents the onset of certain diseases, increased overall physical and emotional health)
- A2 analyse the relationship between personal nutrition choices and participation in physical activity
- A3 assess their heart rate during physical activity in relation to target heart rate zones
- A4 design a plan for achieving physical activity goals

Participation

A5 participate daily (e.g., five times a week) in a variety of moderate to vigorous physical activities that support their personal physical activity goals

MOVEMENT SKILLS

- B1 apply learned movement skills in new and unfamiliar physical activities
- B2 demonstrate proper technique to send and receive objects with accuracy, distance, and control in unpredictable settings (e.g., kick an object varying distances, intercept an object from an opponent, pass an object to a moving partner)
- B3 perform sequences using learned non-locomotor, locomotor, and manipulative movement skills, demonstrating effective use of qualities of movement (e.g., speed, force, flow)

SAFETY, FAIR PLAY, AND LEADERSHIP

- C1 apply safe procedures for specific physical activities
- C2 model fair play in all aspects of physical activity
- C3 model leadership in creating a positive climate for physical activity (e.g., mentoring, organizing, coaching)



STUDENT ACHIEVEMENT

his section of the IRP contains information about classroom assessment and student achievement, including specific achievement indicators to assist teachers in assessing student achievement in relation to each prescribed learning outcome. Also included in this section are key elements—descriptions of content that help determine the intended depth and breadth of prescribed learning outcomes.

CLASSROOM ASSESSMENT AND EVALUATION

Assessment is the systematic gathering of information about what students know, are able to do, and are working toward. Assessment evidence can be collected using a wide variety of methods, such as

- observation
- practical tests
- journals and learning logs
- student self-assessments and peer assessments
- projects
- oral and written reports
- portfolio assessments
- written and oral quizzes.

Student performance is based on the information collected through assessment activities. Teachers use their insight, knowledge about learning, and experience with students, along with the specific criteria they establish, to make judgments about student performance in relation to prescribed learning outcomes.

Three major types of assessment can be used in conjunction with each other to support student achievement.

- Assessment **for** learning is assessment for purposes of greater learning achievement.
- Assessment as learning is assessment as a process of developing and supporting students' active participation in their own learning.
- Assessment of learning is assessment for purposes of providing evidence of achievement for reporting.

Assessment for Learning

Classroom assessment for learning provides ways to engage and encourage students to become involved in their own day-to-day assessment—to acquire the skills of thoughtful self-assessment and to promote their own achievement.

This type of assessment serves to answer the following questions:

- What do students need to learn to be successful?
- What does the evidence of this learning look like?

Assessment for learning is criterion-referenced, in which a student's achievement is compared to established criteria rather than to the performance of other students. Criteria are based on prescribed learning outcomes, as well as on suggested achievement indicators or other learning expectations.

Students benefit most when assessment feedback is provided on a regular, ongoing basis. When assessment is seen as an opportunity to promote learning rather than as a final judgment, it shows students their strengths and suggests how they can develop further. Students can use this information to redirect their efforts, make plans, communicate with others (e.g., peers, teachers, parents) about their growth, and set future learning goals.

Assessment for learning also provides an opportunity for teachers to review what their students are learning and what areas need further attention. This information can be used to inform teaching and create a direct link between assessment and instruction. Using assessment as a way of obtaining feedback on instruction supports student achievement by informing teacher planning and classroom practice.

Assessment as Learning

Assessment as learning actively involves students in their own learning processes. With support and guidance from their teacher, students take responsibility for their own learning, constructing meaning for themselves. Through a process of continuous self-assessment, students develop the ability to take stock of what they have already learned, determine what they have not yet learned, and decide how they can best improve their own achievement.

Although assessment as learning is student-driven, teachers can play a key role in facilitating how this assessment takes place. By providing regular opportunities for reflection and self-assessment, teachers can help students develop, practise, and become comfortable with critical analysis of their own learning.

Assessment of Learning

Assessment of learning can be addressed through summative assessment, including large-scale assessments and teacher assessments. These summative assessments can occur at the end of the year or at periodic stages in the instructional process.

STUDENT ACHIEVEMENT

Large-scale assessments, such as Foundation Skills Asse ssment (FSA) and Graduation Program exams, gather information on student performance throughout the province and provide information for the development and revision of curriculum. These assessments are used to make judgments about students' achievement in relation to provincial and national standards. There is no large-scale provincial assessment for Physical Education K to 7.

Assessment of learning is also used to inform formal reporting of student achievement.

For Ministry of Education reporting policy, refer to www.bced.gov.bc.ca/policy/policies/student_reporting.htm

Assessment for Learning Assessment as Learning Assessment of Learning Formative assessment Formative assessment Summative assessment occurs ongoing in the classroom ongoing in the classroom at end of year or at key stages · teacher assessment, student self-assessment · teacher assessment self-assessment, and/or · provides students with · may be either criterionstudent peer assessment information on their own referenced (based on • criterion-referenced—criteria prescribed learning outcomes) achievement and prompts based on prescribed learning them to consider how they or norm-referenced outcomes identified in the can continue to improve their (comparing student provincial curriculum, reflecting learning achievement to that of others) performance in relation to a · student-determined criteria · information on student specific learning task based on previous learning performance can be shared · involves both teacher and and personal learning goals with parents/guardians, student in a process of students use assessment school and district staff, and continual reflection and information to make other education professionals review about progress adaptations to their learning (e.g., for the purposes of · teachers adjust their plans process and to develop new curriculum development) and engage in corrective used to make judgments about understandings students' performance in teaching in response to formative assessment relation to provincial standards

For more information about assessment for, as, and of learning, refer to the following resource developed by the Western and Northern Canadian Protocol (WNCP): *Rethinking Assessment with Purpose in Mind.*

This resource is available online at www.wncp.ca

In addition, the BC Performance Standards describe levels of achievement in key areas of learning

(reading, writing, numeracy, social responsibility, and information and communications technology integration) relevant to all subject areas. Teachers may wish to use the Performance Standards as resources to support ongoing formative assessment in Physical Education.

BC Performance Standards are available at www.bced.gov.bc.ca/perf_stands/

Criterion-Referenced Assessment and Evaluation

In criterion-referenced evaluation, a student's performance is compared to established criteria rather than to the performance of other students. Evaluation in relation to prescribed curriculum requires that criteria be established based on the learning outcomes.

Criteria are the basis for evaluating student progress. They identify, in specific terms, the critical aspects of a performance or a product that indicate how well the student is meeting the prescribed learning outcomes. For example, weighted criteria, rating scales, or scoring guides (reference sets) are ways that student performance can be evaluated using criteria.

Wherever possible, students should be involved in setting the assessment criteria. This helps students develop an understanding of what high-quality work or performance looks like.

Criterion-referenced assessment and evaluation may involve these steps:

- Step 1 Identify the prescribed learning outcomes and suggested achievement indicators (as articulated in this IRP) that will be used as the basis for assessment.
- **Step 2** Establish criteria. When appropriate, involve students in establishing criteria.
- **Step 3** Plan learning activities that will help students gain the attitudes, skills, or knowledge outlined in the criteria.
- **Step 4** Prior to the learning activity, inform students of the criteria against which their work will be evaluated.
- **Step 5** Provide examples of the desired levels of performance.
- **Step 6** Conduct the learning activities.
- Step 7 Use appropriate assessment instruments (e.g., rating scale, checklist, scoring guide) and methods (e.g., observation, collection, self-assessment) based on the particular assignment and student.
- **Step 8** Review the assessment data and evaluate each student's level of performance or quality of work in relation to criteria.
- **Step 9** Where appropriate, provide feedback and/or a letter grade to indicate how well the criteria are met.
- **Step 10** Communicate the results of the assessment and evaluation to students and parents/guardians.

KEY ELEMENTS

Key elements provide an overview of content in each curriculum organizer. They can be used to determine the expected depth and breadth of the prescribed learning outcomes.

Note that some topics appear at multiple grade levels in order to emphasize their importance and to allow for developmental learning.

ACHIEVEMENT INDICATORS

To support teachers in assessing provincially prescribed curricula, this IRP includes sets of achievement indicators in relation to each learning outcome. Achievement indicators, taken together as a set, define the specific level of attitudes demonstrated, skills applied, or knowledge acquired by the student in relation to a corresponding prescribed learning outcome. They describe what evidence a teacher might look for to determine whether or not the student has fully met the intent of the learning outcome. Since each achievement indicator defines only one aspect of what is covered by the corresponding learning outcome, teachers should consider students' abilities to accomplish all of the aspects set out by the entire set of achievement indicators in determining whether or not students have fully met the learning outcome.

Achievement indicators are not mandatory; they are suggestions only, provided to assist teachers in assessing how well their students achieve the prescribed learning outcomes.

The following pages contain the suggested achievement indicators corresponding to each prescribed learning outcomes for the Physical Education K to 7 curriculum. The achievement indicators are arranged by curriculum organizer and suborganizer for each grade; however, this order is not intended to imply a required sequence of instruction and assessment.

Full-Scale Achievement Indicators

To provide additional support for teachers, this IRP contains full-scale achievement indicators. Two types of full-scale achievement indicators are included in this document:

- by grade and prescribed learning outcome
- movement skills for any grade.

Achievement Indicators by Grade and Prescribed Learning Outcome

Full-scale achievement indicators are sets of four-column suggested achievement indicators that correspond to each prescribed learning outcome. Full-scale achievement indicators describe four levels of achievement (emerging, developing, acquired, and accomplished) related to the knowledge, skills, and attitudes defined in the prescribed learning outcomes.

Full-scale achievement indicators support the principles of assessment for learning, assessment as learning, and assessment of learning. They provide teachers and parents with tools that can be used to reflect on what students are learning, as well as provide students with a means of self-assessment and ways of defining how they can improve their own achievement. Full-scale achievement indicators were not developed with the intent that they would correspond to specific letter grades; teachers will have to make their own determinations as to how to report student achievement in relation to the learning outcomes, as per provincial reporting policy.

Students will demonstrate varying levels of achievement throughout the year. Students should be working toward meeting the acquired level of achievement by the end of the grade.

Achievement Indicators for Movement Skills at Any Grade

In addition to the achievement indicators provided by grade, the student achievement section of the document also contains full-scale achievement indicators related to movement skills that teachers may wish to address as optional extensions to the prescribed learning outcomes at any grade. This additional information is intended to illustrate that many specific movement skills can be addressed at any grade in the curriculum.



Full-Scale Achievement Indicators

Grade 7

Grade 7

KEY ELEMENTS

Active Living	Movement Skills	Safety, Fair Play, and Leadership
 Knowledge effects of regular participation in physical activity on quality of life (e.g., stress reduction, disease reduction, increased emotional health) personal nutritional choices to support physically active lifestyle assessing own heart rate plan for meeting physical activity goals 	 using learned non-locomotor, locomotor, and manipulative movement skills to new activities manipulative movement skills including send and receive a variety of objects with accuracy, distance, and control in predictable and unpredictable settings sequences of non-locomotor, locomotor, and manipulative movement skills 	 safe procedures for specific physical activities modelling fair play in all physical activities contributing to a positive climate for physical activity
Participationdaily participation in physical activity to support personal goals		

ACTIVE LIVING

Students learn about the relationship between and physical activity and quality of life, and have opportunities to participate daily in physical activity related to their physical activity goals.

Knowledge

Physical Education Grade 7 • 47

Prescribed Learning Outcome

It is expected that students will:

A1 relate the effects of regular participation in a variety of types of physical activities to quality of life (e.g., stress reduction, prevents the onset of certain diseases, increased overall physical and emotional health)

SUGGESTED ACHIEVEMENT INDICATORS

Emerging	DEVELOPING	Acquired	ACCOMPLISHED
with teacher support, identify one or more positive effects of regular participation in a variety of types of physical activities on quality of life	identify and describe one or more positive effects of regular participation in a variety of types of physical activities on quality of life	 describe the positive effects on emotional well-being of regular participation in a variety of types of physical activity (e.g., stress reduction, social interaction, enjoyment) describe the positive effects on physical well-being of regular participation in a variety of types of physical activity (e.g., increased energy level, improved ability to focus and concentrate, healthy heart) list diseases that physical activity can help to prevent (e.g., heart disease, diabetes, osteoporosis) assess the relationship between physical well-being, emotional well-being, and quality of life 	describe, with supporting information, specific examples of the positive effects on emotional and physical well-being of regular participation in a variety of types of physical activity assess the relationship between physical well-being, emotional well-being, and quality of life list and describe specific examples of the relationship between disease prevention and regular physical activity

ACTIVE LIVING

PRESCRIBED LEARNING OUTCOME

It is expected that students will:

A2 analyse the relationship between personal nutrition choices and participation in physical activity

SUGGESTED ACHIEVEMENT INDICATORS

The following set of indicators may be used to assess student achievement for the above prescribed learning outcome:

Emerging	DEVELOPING	A CQUIRED	ACCOMPLISHED
with teacher support, identify one strength and one weakness in their own nutritional habits and how these could affect their overall health	identify a range of strengths and weaknesses in their own nutritional habits and how that could affect their overall health	 □ conduct a self-assessment of the extent to which they practise nutritional choices that contribute to overall health, responding to questions such as - Do I drink enough water to support my physical activity? - Am I eating the right foods to provide adequate energy for physical activity? - Am I eating at the right times of day in relation to physical activity? 	☐ independently assess strengths and weaknesses in their own nutritional habits and how that could affect their ability and participation levels in physical activity ☐ adjust their nutritional plans based on self-assessment

PRESCRIBED LEARNING OUTCOME

It is expected that students will:

A3 assess their heart rate during physical activity in relation to target heart rate zones

SUGGESTED ACHIEVEMENT INDICATORS

Emerging	DEVELOPING	Acquired	ACCOMPLISHED
with direct assistance, calculate heart rate before and after physical activity to determine their own target heart rate zone	 □ with prompts, state the importance of heart rate monitoring in relation to personal training □ with prompts, calculate heart rate before, during, and after physical activity to determine their own target heart rate zone 	 referring to a chart or poster, demonstrate an understanding of target heart rate zones define the term aerobic activity, and explain how it contributes to cardiovascular health compare own heart rate before, during, and after aerobic activity to general target heart rate zones 	 consistently use heart rate monitoring to assess their cardiovascular endurance incorporate heart rate monitoring into their personal fitness goals and plan

ACTIVE LIVING

PRESCRIBED LEARNING OUTCOME

It is expected that students will:

A4 design a plan for achieving physical activity goals

SUGGESTED ACHIEVEMENT INDICATORS

Emerging	DEVELOPING	Acquired	ACCOMPLISHED
 □ with frequent teacher or peer support, keep written log of their physical activity □ may be unable to relate their participation on physical activity to their personal goals 	□ keep written log of their physical activity □ relate their participation in physical activity to their personal goals	design a plan for achieving their goals, including steps such as the following: identify and discuss factors that should be considered when creating a personal physical activity plan (e.g., frequency of activity; length of time participating in activity; including a variety of types of a activities that help to build muscular strength and endurance, cardiovascular endurance, and flexibility; choosing physical activities with consideration for enjoyment, availability, and personal ability) set specific, measurable, and timely goals for physical activity keep detailed written log of their physical activity (e.g., on paper, electronic), including time, intensity, and type of each activity monitor their progress periodically (e.g., Is my physical activity frequent enough? Hard enough? Long enough? Am I including enough variety? What social and emotional results am I experiencing?)	design a detailed, well-thought-out plan for achieving their physical activity goals give reasons for the physical activity goals they have set keep detailed written log of their physical activity, including time, duration, and intensity matching type of activity to components of fitness (e.g., strength, endurance, flexibility, agility, speed) matching activity to personal physical activity goals

Participation

PRESCRIBED LEARNING OUTCOME

ACTIVE LIVING

Student Achievement • Full-Scale Achievement Indicators—Grade 7

It is expected that students will:

A5 participate daily (e.g., five times a week) in a variety of moderate to vigorous physical activities that support their personal physical activity goals

SUGGESTED ACHIEVEMENT INDICATORS

Emerging	DEVELOPING	Acquired	ACCOMPLISHED
 □ participate in teacherled physical activities □ participate in physical activity of minimal intensity □ use frequent rest intervals while participating in physical activities 	□ participate in teacher- led physical activities □ participate in moderate physical activity □ use occasional rest intervals while participating in moderate physical activities □ participate in, with prompts, physical activities that develop selected components of fitness	 participate daily in teacher-led physical activities (e.g., in various indoor and outdoor school locations such as the classroom, gymnasium, multipurpose room, and schoolyard; in community facilities such as recreation centres, swimming pools, parks, and skating rinks) participate in vigorous physical activity resulting in physiological changes such as increased heart and breathing rate, feeling warm, and perspiration participate continuously in moderate to vigorous physical activities participate in physical activities that develop the components of fitness in relation to their goals (e.g., muscular strength and endurance, cardiovascular endurance, and flexibility) 	☐ independently participate in teacher-led physical activities more than five times a week ☐ independently participate in vigorous physical activity demonstrating physiological changes (e.g., increased heart and breathing rate, feeling warm) ☐ independently participate in moderate to vigorous physical activities continuously for extended periods of time ☐ independently select and participate in physical activities that develop the components of fitness ☐ demonstrate perseverance when engaging in physical activity

Physical Education Grade 7 • 51

MOVEMENT SKILLS

Students demonstrate a variety of non-locomotor, locomotor, and manipulative movement skills through participation in specific activities within each of the five activity categories:

- alternative-environment activities (e.g., rock climbing, paddling, diving)
- dance (e.g., hip-hop, line dance, square dance)
- games (e.g., ultimate, lacrosse, softball)
- gymnastics (e.g., balance beam, mini-trampoline)
- individual and dual activities (e.g., high jump, long jump, footbag, power-walking)

	Prescribed Learning Outcome				
It is expected that students will: B1 apply learned movemen	t skills in new and unfamiliar	physical activities			
SUGGESTED ACHIEVEMENT INDICATORS The following set of indicators may be used to assess student achievement for the above prescribed learning outcome:					
Emerging	Developing	Acquired	ACCOMPLISHED		
attempt but may be unable to apply learned skills in new and unfamiliar activities	with teacher or peer reinforcement apply learned skills in new and unfamiliar activities	 identify a range of basic movement skills that can be used in a variety of activities (e.g., striking skills used in pickleball, baseball, hockey, golf, tennis; serving used in badminton, tennis, volleyball, table tennis) apply learned skills in new and unfamiliar activities 	 describe and demonstrate a range of basic movement skills that can be used in a variety of activities model ways of adjusting learned skills to apply in new and unfamiliar activities 		

Note: The prescribed learning outcomes for grade 7 provide opportunities for students to build on the foundation of movement skills acquired at Kindergarten to grade 4, and to develop them further and apply them in new contexts. For additional assessment support in relation to a full range of non-locomotor, locomotor, and manipulative movement skills, refer to the Movement Skills for Any Grade section later in this document.

MOVEMENT SKILLS

PRESCRIBED LEARNING OUTCOME

It is expected that students will:

B2 demonstrate proper technique to send and receive objects with accuracy, distance, and control in unpredictable settings (e.g., kick an object varying distances, intercept an object from an opponent, pass an object to a moving partner)

SUGGESTED ACHIEVEMENT INDICATORS

The following set of indicators may be used to assess student achievement for the above prescribed learning outcome:

Emerging	DEVELOPING	Acquired	ACCOMPLISHED
attempt proper technique for sending and receiving objects in unpredictable settings	maintain some elements of proper technique or maintain technique inconsistently	 demonstrate an understanding of how concepts such as angle of projection, gravity, and speed affect control, distance, and accuracy when sending and receiving objects (e.g., hockey, badminton, archery, curling) maintain technique while kicking, striking, throwing, or receiving objects varying distances in unpredictable settings (e.g., 2 on 2, 3 on 3, 4 on 4, moving partner, moving target) while travelling alone and/or with others with or without obstacles with or without an implement (e.g., bat, racquet) select from varying methods of passing and receiving appropriate to the situation (e.g., passing—chest pass, bounce pass, two-hand overhead pass, one-hand overhead pass; receiving—one hand, two hands, overhead, trapping, moving into position to receive) demonstrate offensive and defensive strategies in passing an object with control and accuracy (e.g., "give and go" in activities such as field hockey, basketball, soccer, lacrosse; checking; moving into open space to receive a pass; working toward goal or target; positioning) 	□ consistently demonstrate kicking technique with either foot with accuracy, distance, and control in unpredictable settings □ use tracking to anticipate changes in direction, speed, and location of object □ independently select and apply appropriate offensive and defensive strategies to passing and receiving objects with control and accuracy demonstrate three or more different passing techniques with control and accuracy (e.g., chest pass, bounce pass, two-hand overhead pass)

Note: The prescribed learning outcomes for grade 7 provide opportunities for students to build on the foundation of movement skills acquired at Kindergarten to grade 4, and to develop them further and apply them in new contexts. For additional assessment support in relation to a full range of non-locomotor, locomotor, and manipulative movement skills, refer to the Movement Skills for Any Grade section later in this document.

Prescribed Learning Outcome

It is expected that students will:

Physical Education Grade 7 • 53

perform sequences using learned non-locomotor, locomotor, and manipulative movement skills, demonstrating effective use of qualities of movement (e.g., speed, force, flow)

SUGGESTED ACHIEVEMENT INDICATORS

The following set of indicators may be used to assess student achievement for the above prescribed learning outcome:

The femouring series in migration and the series of material members and the series of				
Emerging	DEVELOPING	A CQUIRED	ACCOMPLISHED	
☐ follow peer or teacher direction to combine movements ☐ with teacher support, attempt to incorporate qualities of movement	 combine locomotor movements combine non-locomotor movements combine manipulative movements demonstrate some qualities of movement (speed, force, flow) in movement sequences 	 □ demonstrate qualities of movement (speed, force, flow) when creating and performing partner or group sequences, such as dance or gymnastic sequences (e.g., incorporating rolls, turns, mounts and dismounts, balancing) canoe paddling/pulling sequences (e.g., adjusting force and speed to create turns and directional changes) follow through in racquet games demonstrate flow and smooth transitions between movements in sequence (e.g., skating, interpretive dance, swimming strokes, skiing, paddling, martial arts, juggling while travelling) perform synchronized movements in a sequence alone, with a partner, and in groups (e.g., mirror games, ensemble dance sequences, synchronized skating) 	□ consistently demonstrate qualities of movement (speed, force, flow) and smooth transitions between movements when creating and performing partner or group sequences □ provide constructive feedback on improving qualities of movement adapt movement sequences to new situations (e.g., transform an individual sequence to a group one) □ lead and teach synchronized movement sequences	

Note: The prescribed learning outcomes for grade 7 provide opportunities for students to build on the foundation of movement skills acquired at Kindergarten to grade 4, and to develop them further and apply them in new contexts. For additional assessment support in relation to a full range of non-locomotor, locomotor, and manipulative movement skills, refer to the Movement Skills for Any Grade section later in this document.

SAFETY, FAIR PLAY AND LEADERSHIP

SAFETY, FAIR PLAY, AND LEADERSHIP

Students learn, demonstrate, and model (as applicable) safety, fair play, and leadership skills in all aspects of physical activity.

Prescribed Learning Outcome				
It is expected that students will.				
C1 apply safe procedures for	or specific physical activities			
The following set of indicators i		STED ACHIEVEMENT INDICATORS evement for the above prescribed learning outcome:		
Emerging	DEVELOPING	Acquired	ACCOMPLISHED	
 apply familiar safety guidelines to familiar settings and activities only follow prompts and reminders from teacher and peers to demonstrate safe behaviours in a variety of settings 	 □ attempt to apply familiar safety guidelines in a variety of familiar and unfamiliar settings and activities □ model safe behaviours in selected settings □ make suggestions for appropriate warmup and cooldown routines 	 apply familiar safety guidelines to new settings and activities (e.g., when using new equipment, unfamiliar environments) model safe behaviours in a variety of settings (e.g., on hikes—stay on path and behind leader; cycling—proper use of helmets) select appropriate warmup and cooldown routines for specific physical activities (e.g., to warm up specific muscle groups used in that activity) identify procedures to assist a person injured during physical activity (e.g., get help, do not try to move the injured person, know how to access help when outside the school environment) 	suggest new safety guidelines for new settings and activities model safe behaviours in a variety of settings select and lead appropriate warmup and cooldown routines for specific physical activities independently identify and initiate, as applicable, procedures to assist a person injured during physical activity	

SAFETY, FAIR PLAY AND LEADERSHIP

Physical Education Grade 7 • 55

	Presc	CRIBED LEARNING OUTCOME	
It is expected that students will: C2 model fair play in all asp	pacts of physical activity		
1 7	SUGGES	STED ACHIEVEMENT INDICATORS evement for the above prescribed learning outcome:	
Emerging	DEVELOPING	Acquired	ACCOMPLISHED
 □ with teacher or peer prompts, demonstrate fair play behaviours such as encouragement and respect for other participants □ may make inappropriate comments or otherwise act in a way detrimental to the positive climate 	☐ recognize the benefits of adjusting rules as necessary to meet needs of peers and be inclusive of all participants ☐ demonstrate fair play behaviours such as encouragement and respect for other participants	 adjust rules as necessary to meet needs of peers and be inclusive of all participants consistently demonstrate fair play behaviours such as encouragement and respect for all participants 	 demonstrate leadership in adjusting rules as necessary to meet needs of peers and be inclusive of all participants consistently model fair play behaviours such as encouragement and respect for all participants

SAFETY, FAIR PLAY AND LEADERSHIP

PRESCRIBED LEARNING OUTCOME

It is expected that students will:

C3 model leadership in creating a positive climate for physical activity (e.g., mentoring, organizing, coaching)

SUGGESTED ACHIEVEMENT INDICATORS

Emerging	DEVELOPING	Acquired	ACCOMPLISHED
with teacher support, attempt to demonstrate selected leadership behaviours such as coaching or keeping score	with teacher direction, select and demonstrate a leadership activity for physical activity	select and apply one or more ways to act in a leadership role in physical activity as suggested by the teacher, such as - act as peer helpers for selected activities - lead an appropriate warmup or cooldown activity - referee games co-operatively and independently - act as team captain - act as equipment monitor - keep score - act as helper for younger students	☐ independently select and apply a variety of ways to act in a leadership role in physical activity



MOVEMENT SKILLS FOR ANY GRADE Optional Extensions

MOVEMENT SKILLS FOR ANY GRADE

The following pages contain full-scale achievement indicators related to a variety of specific movement skills that teachers may wish to address as optional extensions to the prescribed learning outcomes at any grade from Kindergarten to grade 7.

To assist teachers further, each skill includes a corresponding list of the types of activities through which the skill can be addressed. These lists are examples only, and are neither prescriptive nor exhaustive.

The following skills are included in this section:

Non-Locomotor Movement Skills

- balance—static and dynamic (1-point, 2-point, etc.; alone and with partners and equipment)
- create shapes with body (e.g., by bending, curling, pulling, pushing, stretching, swinging, and/or twisting)
- maintain personal space within general space
- rock or sway
- step turn
- swing

Locomotor Movement Skills

- body roll (log roll, shoulder roll)
- gallop or slide
- leap
- ready position
- run
- running jump

- skip
- travelling hop or jump
- two-foot stop (at conclusion of locomotor movement)
- walk

Manipulative Movement Skills

- carry an object
- dribble object with hands
- dribble object with feet
- kick
- one-handed catch
- one-handed throw (underhand or overhand)
- roll or slide an object
- pull or push an object
- strike object with hand
- strike object with implement
- trap object with feet

In addition to the information supplied in this section of the document, multimedia demonstrations of selected non-locomotor, locomotor, and manipulative movement skills are available at as part of Alberta Education's "Interactives" resources.

 $Alberta\ Education's\ "Interactives"\ are\ available\ online\ at www.education.gov.ab.ca/PhysicalEducationOnline/TeacherResources/ToolBox/interact.asp$

Non-Locomotor Movement Skills (K to 7)

Teachers may wish to address the following non-locomotor movement skills as optional extensions to the prescribed learning outcomes at any grade from Kindergarten to grade 7.

• balance

Physical Education Grade 7 •

pilates

SUGGESTED ACHIEVEMENT INDICATORS The following set of indicators may be used to assess the level of student achievement for this skill: EMERGING DEVELOPING ACCOMPLISHED Acquired ☐ attempt different ☐ demonstrate different ☐ demonstrate an understanding that balance □ consistently demonstrate is affected by the amount of force and body different ways to maintain ways to maintain ways to maintain position in stopping and landing activities static (stationary) static (stationary) and static and dynamic and dynamic (while dynamic (while moving) ☐ demonstrate different ways to maintain balance in a variety balance in a variety of static (stationary) and dynamic (while moving) balance in of physical activities a variety of physical physical activities moving) balance in a variety of physical involving changes in activities (e.g., increase base of support by activities levels, body positions, widening stance, lower centre of gravity by relationships, and number bending knees, keeping head level, keeping of points of contact feet apart in direction of movement, arms ☐ demonstrate an ability to balance on various spread) attempt balances alone and supported by surfaces (e.g., beach sand, equipment or partners benches, grass, cement) ☐ attempt balances with varying numbers of points of contact (e.g., 4-point, 3-point, 2point) Examples of specific activities: gymnastics skating classroom and schoolyard games • stability balls dance horseback riding • martial arts skiing

cycling

• track and field jumping activities

• create shapes with body

The following set of indicators		STED ACHIEVEMENT INDICATORS student achievement for this skill:	
Emerging	Developing	Acquired	Accomplished
■ with frequent teacher support, attempt to bend, curl, pull, push, stretch, turn, and/or twist to create shapes with body	 □ with teacher prompts, bend, curl, pull, push, stretch, turn, and/or twist to create shapes with body □ create shapes with body, demonstrating occasional loss of balance 	 bend, curl, pull, push, stretch, turn, and/or twist to create large and small shapes with body maintain balance consistently while creating shapes with body 	 □ apply a variety of ways to create a range of large and small shapes with body □ create shapes with body in partners or small groups
	Exa	amples of specific activities:	
gymnasticsmartial arts	skatingswimming	classroom and schoolyard gamesdance	 stretching activities pilates

• maintain personal space within general space

SUGGESTED ACHIEVEMENT INDICATORS The following set of indicators may be used to assess the level of student achievement for this skill:				
Emerging Developing Acquired Acquired Accomplished				
may be unable to recognize own and others' personal space	recognize personal space	 maintain personal space in a variety of activities throughout the activity 	consistently maintain personal space and respect others' personal spaces throughout the activity	
Examples of specific activities:				
all activities				

• rock or sway

SUGGESTED ACHIEVEMENT INDICATORS The following set of indicators may be used to assess the level of student achievement for this skill: DEVELOPING **E**MERGING Acquired ACCOMPLISHED ☐ maintain a rounded body position where it ☐ consistently maintain □ attempt proper ☐ maintain some elements technique for rocking or of proper technique touches the floor proper technique for swaying; may not be able or maintain technique ☐ maintain a stable base for swaying rocking or swaying to maintain proper body inconsistently ☐ incorporate rocking or swaying while travelling position or a stable base Examples of specific activities: • dance (various types) • gymnastics

• step turn

Physical Education Grade 7 • 61

SUGGESTED ACHIEVEMENT INDICATORS The following set of indicators may be used to assess the level of student achievement for this skill:					
EMERGING	DEVELOPING	Acquired	ACCOMPLISHED		
attempt proper technique for a step turn; demonstrates some errors in technique (e.g., may lose balance, turn jerky or uncontrolled)	maintain some elements of proper technique or maintain technique inconsistently	☐ maintain smooth and controlled step turn in one direction using both feet, maintaining balance throughout the turn	consistently maintain smooth and controlled step turn using both feet in either direction		
	Examples of specific activities:				
dance (various types)	educational gymnastics sequencesartistic gymnastics floor sequences	martial arts	 various games (e.g., basketball, volleyball, badminton, tag games) 		

• swing

SUGGESTED ACHIEVEMENT INDICATORS The following set of indicators may be used to assess the level of student achievement for this skill:				
Emerging	DEVELOPING	Acquired	ACCOMPLISHED	
attempt proper technique for swinging; may demonstrate errors in technique (e.g., swinging body parts not relaxed, uneven swing)	☐ maintain some elements of proper technique or maintain technique inconsistently	 maintain smooth, rhythmic action, keeping swinging body parts (e.g., arms, legs) loose and relaxed keep extent of the swing the same on both sides of the swing 	 consistently maintain proper technique for swinging incorporate swinging while travelling 	
Examples of specific activities:				
• dance	 schoolyard games 	• martial arts		

LOCOMOTOR MOVEMENT SKILLS (K TO 7)

Teachers may wish to address the following locomotor movement skills as optional extensions to the prescribed learning outcomes at any grade from Kindergarten to grade 7.

• body roll (e.g., log roll, shoulder roll)

SUGGESTED ACHIEVEMENT INDICATORS The following set of indicators may be used to assess the level of student achievement for this skill:					
EMERGING	DEVELOPING	Acquired	ACCOMPLISHED		
□ attempt proper technique for body rolls □ may be unable to differentiate between technique for different types of body rolls (e.g., shoulder roll, log roll)	maintain some elements of proper technique or maintain technique inconsistently	 roll sideways right or left, keeping the body in a straight line (log roll) starting on hands and knees, roll body maintaining rounded and rigid body position (shoulder roll) roll forward, backward, or to either side, responding to instructions 	 maintain balance and technique while varying speed and direction; perform a variety of types of rolls independently roll forward, backward, or to either side without hesitation 		
	Examples of specific activities:				
• gymnastics—educational themes	 artistic gymnastics (e.g., floor routines, balance beam and benches) 	rhythmic gymnasticsswimming	• wrestling		

• gallop or slide

SUGGESTED ACHIEVEMENT INDICATORS The following set of indicators may be used to assess the level of student achievement for this skill: **E**MERGING DEVELOPING Acquired ACCOMPLISHED ☐ maintain some elements ☐ maintain the same lead foot while pushing ☐ demonstrate proper ☐ attempt proper off with the back foot to travel forward technique for galloping of proper technique technique for galloping or sliding; fall down or maintain technique (gallop) or sideways (slide) and sliding at a variety of speeds and in a variety of frequently inconsistently directions and pathways Examples of specific activities: • singing and clapping games (e.g., at various speeds, • schoolyard games

• leap

pathways)

SUGGESTED ACHIEVEMENT INDICATORS The following set of indicators may be used to assess the level of student achievement for this skill:				
Emerging	DEVELOPING	Acquired	ACCOMPLISHED	
attempt proper technique for a leap; demonstrates some errors in technique (e.g., no acceleration, improper foot plant, no transfer of weight, unable to clear obstacle, fall on landing)	maintain some elements of proper technique or maintain technique inconsistently	 run and accelerate to take off on one foot, plant take-off foot, transfer weight forward, swing arm forward for momentum, stretch upward and forward to land lightly on balls of opposite foot consistently maintain balance while leaping over obstacles 	 maintain balance and technique while varying speed and direction, landing with accuracy demonstrate an ability to leap in a variety of directions, for a variety of distances, and over a variety of obstacles 	
Examples of specific activities:				
classroom and schoolyard games	swimminggymnastics	 track and field activities (e.g., long jump, triple jump) 	• dance	

• ready position

SUGGESTED ACHIEVEMENT INDICATORS

Emerging	DEVELOPING	Acquired	ACCOMPLISHED
attempt correct ready position with some degree of success	☐ maintain some elements of correct ready position or maintain technique inconsistently	□ keep feet shoulder width apart, knees bent, weight evenly distributed on balls of feet with heels still on the ground, head up with eyes focussed on target or activity, hands in front at chest level (as applicable)	demonstrate an ability to adapt ready position to a variety of situations and activities
	Exa	mples of specific activities:	

- individual, partner, and team games (e.g., lacrosse, tennis, basketball, volleyball, badminton, table tennis)
- martial arts (e.g., tai chi)
- paddling (various types)

• run

Physical Education Grade 7 • 65

SUGGESTED ACHIEVEMENT INDICATORS

The following set of indicators may be used to assess the level of student achievement for this skill:				
Emerging	DEVELOPING	Acquired	ACCOMPLISHED	
run with shuffling or dragging feet, uneven stride, short steps, feet too wide apart, hands crossed over centre of body, no observable flight phase	 maintain some elements of proper technique or maintain technique inconsistently land on heels and place feet too widely apart 	 continuously run with body leaning slightly forward, arms bent at 90 degrees and swinging in opposition, and feet striking heel to toe run with control of their bodies 	 maintain balance and technique for running while varying speed and direction adjust running technique for various surfaces (e.g., indoor, outdoor, hard, soft, inclined) 	
	Exa	amples of specific activities:		
track and field events (e.g., track races, cross-country races, long jump, high jump)		 various partner and team games (e.g., soccer, field hockey, lacrosse, shinny) schoolyard running games 	 gymnastic sequences various games and activities involving offensive and defensive strategies such as dodging, chasing, and fleeing 	

• running jump

SUGGESTED ACHIEVEMENT INDICATORS The following set of indicators may be used to assess the level of student achievement for this skill: **E**MERGING DEVELOPING ACCOMPLISHED Acquired un and accelerate to take off on one foot, ☐ maintain balance and ☐ attempt proper technique ☐ maintain some elements for a running jump; of proper technique plant take-off foot, transfer weight forward, technique while varying demonstrates some or maintain technique swing arms forward for momentum, stretch speed and direction, upward and forward to land on balls of both landing or achieving errors in technique (e.g., inconsistently feet (or opposite foot) without losing balance target with accuracy no acceleration, improper foot plant, no transfer of weight, fall on landing) Examples of specific activities: • track and field activities (e.g., long jump, high · classroom and • swimming dance schoolyard games gymnastics jump)

• skip

Emerging	DEVELOPING	${f A}$ CQUIRED	ACCOMPLISHED
■ with direct assistance, repeat the step-hop pattern; may fall down frequently	□ repeats the step-hop pattern, alternating feet	☐ repeat a series of step-hop patterns alternating feet with opposing arm swings	 demonstrate proper technique for skipping at a variety of speeds and in a variety of directions and pathways
	Exa	mples of specific activities:	
• skipping games (e.g., at various speeds, to music)	• schoolyard games	• track and field activities (e.g., triple jump)	

SUGGESTED ACHIEVEMENT INDICATORS

• travelling hop or jump

SUGGESTED ACHIEVEMENT INDICATORS The following set of indicators may be used to assess the level of student achievement for this skill: **EMERGING DEVELOPING** Acquired ACCOMPLISHED ☐ hop and jump using a combination of ☐ demonstrate proper ☐ attempt proper ☐ maintain some elements technique for hopping of proper technique takeoffs and landings (e.g., 1 foot to 1 foot, 1 technique for jumping and foot to 2 feet, 2 feet to 1 foot, 2 feet to 2 feet) and jumping; may fall or maintain technique hopping at a variety of inconsistently; may fall ☐ swing arms forward for force and distance speeds and in a variety of frequently use arms for balance but directions and pathways occasionally ☐ land on balls of feet not to generate force ☐ consistently maintain balance ☐ maintain hopping and/or ☐ demonstrate minimal travelling in jump or jumping on one foot for extended periods of time hop change hopping and jumping feet in response to rhythm Examples of specific activities: • singing and clapping • schoolyard games such • track and field events aerobics as hopscotch (e.g., long jump, high jump, games triple jump)

• two-foot stop (at conclusion of locomotor movement)

SUGGESTED ACHIEVEMENT INDICATORS The following set of indicators may be used to assess the level of student achievement for this skill:				
Emerging	DEVELOPING	Acquired	ACCOMPLISHED	
stop requiring extra steps to regain balance	maintain some elements of proper technique or maintain technique inconsistently	stop on two feet in response to a signal, maintaining balance and technique (with knees bent, arms out for balance, chin up, and eyes forward)	 consistently maintain balance and technique, standing in ready position for next movement 	
Examples of specific activities:				
classroom and schoolyard games such as tag	• dance (various types)	• gymnastics		

• walk

SUGGESTED ACHIEVEMENT INDICATORS

The following set of indicators may be used to assess the level of student achievement for this skill:

The following set of indicators may be used to assess the level of student achievement for this skill:				
Emerging	DEVELOPING	Acquired	ACCOMPLISHED	
□ walk with shuffling or dragging feet, short steps, feet too wide apart	 maintain some elements of proper technique or maintain technique inconsistently 	 maintain balance and technique (foot contacts with ground from heel to toe, alternate arm swing, straight back, chin up, and eyes forward) throughout activity 	maintain balance and technique while varying speed and direction	
	Ex	amples of specific activities:		
hikingsinging and clapping games	schoolyard games such as follow the leadergymnastics sequences	folk danceslow-impact aerobicsbowling	golfcroquet	

Manipulative Movement Skills (K to 7)

Teachers may wish to address the following manipulative movement skills as optional extensions to the prescribed learning outcomes at any grade from Kindergarten to grade 7.

• carry an object

SUGGESTED ACHIEVEMENT INDICATORS The following set of indicators may be used to assess the level of student achievement for this skill:					
Emerging	DEVELOPING	Acquired	ACCOMPLISHED		
□ attempt to carry object while travelling; may drop object frequently □ carry object while keeping eyes on object	carry an object while travelling with periodic stops to maintain hold or balance; eyes are sometimes on object	consistently carry an object while travelling (e.g., walking, running) without dropping it, keeping eyes up and not on the object	□ carry an object, varying speeds and changing direction		
Examples of specific activities:					
schoolyard games	 rhythmic gymnastics 	• ball games	• relay races		

• dribble object with feet

SUGGESTED ACHIEVEMENT INDICATORS The following set of indicators may be used to assess the level of student achievement for this skill: **E**MERGING DEVELOPING ACCOMPLISHED Acquired ☐ attempt proper technique ☐ move ball (e.g., soccer ball) with short taps □ consistently demonstrate occasionally with inside or outside of foot, body bent for dribbling with feet; demonstrate proper proper technique for demonstrates some technique for dribbling forward slightly, head up and over the ball dribbling with feet while with feet; may travelling at a variety of errors in technique (e.g., periodically keep head speeds, directions, and uses wrong part of foot) ☐ may keep eyes on feet down pathways or elsewhere rather than on object Examples of specific activities:

• dribble object with hands

soccer

• relay games

The following set of indicators may be used to assess the level of student achievement for this skill:					
Emerging	DEVELOPING	Acquired	ACCOMPLISHED		
 attempt proper technique for dribbling with hands may slap ball with palm of hand may keep eyes on hands or elsewhere rather than up 	maintain some elements of proper technique or maintain technique inconsistently	 lean body forward slightly, keep knees partly flexed and head up, push ball to floor off fingers attempt dribbling with either hand 	☐ consistently demonstrate proper technique for dribbling with either hand at various levels while travelling at varying speeds and directions		
	Exa	mples of specific activities:			
schoolyard, gymnasium, and classroom drills and challenges	• rhythmic gymnastics (with ball)	• basketball skill sequences	• basketball games		

SUGGESTED ACHIEVEMENT INDICATORS

 \circ TUDENT \circ CHIEVEMENT \circ Full-Scale Achievement Indicators —Manipulative Movement Skills

kick

SUGGESTED ACHIEVEMENT INDICATORS The following set of indicators may be used to assess the level of student achievement for this skill: **DEVELOPING EMERGING** Acquired ACCOMPLISHED ☐ set up kick by looking at target, look at ☐ attempt proper ☐ demonstrate proper □ consistently demonstrate technique for kick but kicking technique; object, step toward object with non-kicking kicking technique with does not adequately set foot, incorporate a smooth and continuous either foot demonstrates some up or follow through; three-step approach to the kick, plant non-□ consistently demonstrate errors in technique (e.g., kicking foot, transfer weight, swing kicking lack of set up or follow make contact with accuracy in kicking through, contact with wrong part of foot (e.g., foot forward, make contact with ball with toward a target wrong part of foot, toe instead of instep for instep of foot (as applicable), follow through lack of smooth and with kicking leg in the direction of the target soccer kick) □ attempt kick with either foot continuous approach, no weight transfer) Examples of specific activities: • kicking games soccer

• one-handed catch

Physical Education Grade 7 •

71

SUGGESTED ACHIEVEMENT INDICATORS The following set of indicators may be used to assess the level of student achievement for this skill: EMERGING **DEVELOPING** Acquired ACCOMPLISHED □ catch with two hands; catch with one hand ☐ stand with feet shoulder width apart, elbows □ consistently demonstrate bent, hands in proper position, step forward proper technique for without differentiating attempt proper technique for catching between technique for to catch object catching • for objects caught above waist, keep fingers objects caught below or with one hand ☐ demonstrate accuracy in ☐ allow object to bounce above waist up; for objects caught below waist, keep catching with either hand fingers down several times before □ catch object after one □ catch while travelling catching (as applicable) bounce (as applicable) ☐ attempt catches with either hand at various speeds and directions Examples of specific activities: • schoolyard and classroom catching games with a juggling cricket variety of objects (e.g., balls, beanbags, hoops) • rhythmic gymnastics • baseball/softball

• cricket

• one-handed throw (underhand or overhand)

• flag/touch football, rugby

SUGGESTED ACHIEVEMENT INDICATORS The following set of indicators may be used to assess the level of student achievement for this skill: **DEVELOPING EMERGING** ACOUIRED ACCOMPLISHED ☐ maintain some elements ☐ align body sideways to the target, draw arm □ consistently demonstrate □ attempt proper technique for throwing; of proper technique back in readiness; bring arm forward while correct form for throwing transferring weight to opposite foot, extend may not demonstrate or maintain technique underhand or overhand and release object pointing at a target, rotate trunk rotation or arm inconsistently (e.g., with either hand hips and trunk sequentially may face target instead ☐ throw with accuracy in a drawn back of facing sideways to □ overhand throw—open arm fully, extend variety of predictable and target, may step toward throwing arm behind shoulder with 90 unpredictable settings target with same foot degree angle at elbow, follow through □ consistently achieve target as throwing arm, may diagonally across body ☐ underhand throw—follow through with not demonstrate follow through) arm toward target □ attempt throw with either hand Examples of specific activities: • schoolyard and classroom throwing games with a • juggling • hoop and corn cob variety of objects (e.g., balls, beanbags) • baseball/softball • rhythmic gymnastics

horseshoes

• quoits

partner skating

• pull or push an object

SUGGESTED ACHIEVEMENT INDICATORS The following set of indicators may be used to assess the level of student achievement for this skill: **DEVELOPING EMERGING** Acquired ACCOMPLISHED ☐ maintain some elements ☐ bend knees, keep back straight, keep head ☐ attempt proper demonstrate proper technique for pulling or of proper technique up, support weight with legs, and straighten technique to bend, pull pushing; demonstrates legs to raise body with weight or push, and turn with or maintain technique some errors in technique inconsistently weight (e.g., may not bend knees, may not be able to pull or push object) Examples of specific activities: • rope climbing strength training partner balancing exercise bands

rock climbing

• roll or slide an object

activities

• partner resistance games

• rope games

Physical Education Grade 7 •

SUGGESTED ACHIEVEMENT INDICATORS The following set of indicators may be used to assess the level of student achievement for this skill: **E**MERGING **DEVELOPING** ACOUIRED ACCOMPLISHED ☐ roll or slide an object such as a ball toward □ attempt proper ☐ maintain some elements □ roll or slide an object in technique for rolling or of proper technique a stationary target while maintaining a low unpredictable settings sliding object or maintain technique body position with distance and ☐ may keep eyes on hands inconsistently - -two-handed roll or slide—using straddle accuracy □ occasionally track object ☐ use tracking to anticipate or elsewhere rather than stand - - one-handed roll or slide—opposing foot changes in direction, on object with eyes forward, weight on forward foot speed, and location of ☐ track object with eyes throughout movement object Examples of specific activities: • obstacle challenges (e.g., through cones) classroom and schoolyard bowling curling snow snake skittles games

• strike object with hand

contact with object

SUGGESTED ACHIEVEMENT INDICATORS The following set of indicators may be used to assess the level of student achievement for this skill: **DEVELOPING EMERGING** Acquired ACCOMPLISHED ☐ maintain some elements ☐ stand sideways to object, swing arm back □ consistently strike □ attempt proper 180 degrees, transfer weight from back foot technique; demonstrates of proper technique object with either hand, to forward foot with swing, rotate trunk with teacher prompts, demonstrating accuracy some errors in technique (e.g., swing or maintain technique then hips, swing arm through the full range and distance in a variety of the horizontal plane with arm parallel to of predictable and arm downward instead inconsistently (e.g., may of horizontal, minimal swing arm downward target unpredictable settings instead of horizontally) ☐ track object throughout movement □ consistently strike object arm swing, does not use upper body to generate ☐ attempt to use upper ☐ achieve regular contact with object with appropriate part of ☐ attempt striking with either hand force, no weight body to generate force hand as required by the achieve contact with specific activity (e.g., palm transfer) ☐ achieve occasional object at least 50% of the for handball)

Examples of specific activities:

• schoolyard and classroom games with a variety of objects (e.g., balls, balloons)

time

- handball
- tetherball

- volleyball
- water polo

• strike object with an implement

SUGGESTED ACHIEVEMENT INDICATORS The following set of indicators may be used to assess the level of student achievement for this skill: **EMERGING DEVELOPING** Acquired ACCOMPLISHED ☐ stand sideways to object, swing implement □ consistently strike object ☐ attempt proper ☐ maintain some elements technique; demonstrates of proper technique back 180 degrees, transfer weight from with accuracy and some errors in back foot to forward foot with swing, rotate distance in a variety with teacher prompts, or maintain technique trunk then hips, swing implement through of predictable and technique (e.g., swing the full range of the horizontal plane with unpredictable settings arm downward instead inconsistently (e.g., may swing implement implement parallel to target ☐ adjust location of strike of horizontal, minimal ☐ track object throughout movement arm swing, does not use downward instead of on implement to achieve upper body to generate ☐ achieve regular contact with object horizontally) desired distance and force, no weight ☐ attempt to use upper ☐ attempt striking with implement in either target body to generate force hand ☐ demonstrate proper transfer) achieve occasional achieve contact with forehand and backhand contact with object object at least 50% of technique with implement the time in either hand Examples of specific activities: • T-ball • badminton cricket

- tennis
- table tennis
- hockey

Physical Education Grade 7 •

- pickleball
- golf
- shinny

- squash
- racquetball

- baseball/softball
- broomball

• trap object with foot

SUGGESTED ACHIEVEMENT INDICATORS The following set of indicators may be used to assess the level of student achievement for this skill:						
Emerging	Developing	Acquired	ACCOMPLISHED			
 stand with foot on top of ball may have difficulty tracking object with eyes 	 maintain some elements of proper technique or maintain technique inconsistently with teacher reminders, track object with eyes 	 stop a rolling ball by wedging it between the ground and the sole of either foot consistently track object with eyes 	 trap an object in unpredictable settings (e.g., bouncing ball) use tracking to anticipate changes in direction, speed, and location of object 			
	Exa	imples of specific activities:				
schoolyard and gymnasiu	ım ball games	• soccer				



CLASSROOM ASSESSMENT MODEL

The Classroom Assessment Model outlines a series of assessment units for Physical Education K to 7.

These units have been structured by grade level and activity type. Collectively, the units address all of the prescribed learning outcomes for each grade, and provide one suggested means of organizing, ordering, and delivering the required content. This organization is not intended to prescribe a linear means of course delivery. Teachers are encouraged to reorder the learning outcomes and to adapt, modify, combine, and organize the units to meet the needs of their students, to respond to local requirements, and to incorporate relevant recommended learning resources as applicable. (See the Learning Resources section later in this IRP for information about the recommended learning resources for Physical Education K to 7.) In addition, teachers are encouraged to consider ways to adapt units from one grade to another.

Classroom Assessment and Evaluation

Teachers should consider using a variety of assessment instruments and techniques to assess students' abilities to meet the prescribed learning outcomes. Tools and techniques for assessment in Physical Education K to 7 can include

- teacher assessment tools such as observation checklists, rating scales, and scoring guides
- self-assessment tools such as checklists, rating scales, and scoring guides
- peer assessment tools such as checklists, rating scales, and scoring guides
- journals or learning logs
- video and photographs (to record and critique student demonstration or performance)
- practical performance tests
- written tests, oral tests (true/false, multiple choice, short answer)
- questionnaires, worksheets
- portfolios
- student-teacher conferences.

Note: teachers should consult their district policy for the use of video and photographs of student performance.

Assessment in Physical Education K to 7 can also occur while students are engaged in, and based on the product of, activities such as

- individual, partner, and group performances of skills and sequences
- · activity stations

- peer teaching
- goal setting plans, activity logs
- group and class discussions
- brainstorms, clusters, webs, charts, graphs
- posters, collages, models, flip books
- oral and multimedia presentations.

For more information about student assessment, refer to the section on Student Achievement, as well as to the Assessment Overview Tables provided at the beginning of each grade of this IRP.

CONTENTS OF THE MODEL

Assessment Overview Tables

The Assessment Overview Tables provide teachers with suggestions and guidelines for assessment of each grade of the curriculum. These tables identify the domains of learning and cognitive levels of the learning outcomes, along with a listing of suggested assessment activities and a suggested weight for grading for each curriculum organizer.

Overview

Each grade includes an overview of the assessment units:

- a listing of the units—organized by curriculum organizer, suborganizer, and topic—that are included for each grade.
- Learning at Previous Grades, indicating any relevant learning based on prescribed learning outcomes from earlier grades of the same subject area. It is assumed that students will have already acquired this learning; if they have not, additional introductory instruction may need to take place before undertaking the suggested assessment outlined in the unit. Note that some topics appear at multiple grade levels in order to emphasize their importance and to allow for reinforcement and developmental learning.
- Movement Skills and Activities—a table that shows a variety of specific activities that can be used to address the prescribed movement skills for that grade.

Prescribed Learning Outcomes

Each unit begins with a listing of the prescribed learning outcomes that are addressed by that unit. Collectively, the units address all the learning outcomes for that grade; some outcomes may appear in more than one unit.

Suggested Assessment Activities

Assessment activities have been included for each set of prescribed learning outcomes and corresponding achievement indicators. Each assessment activity consists of two parts:

- Planning for Assessment—outlining the background information to explain the classroom context, opportunities for students to gain and practise learning, and suggestions for preparing the students for assessment
- Assessment Strategies describing the assessment task, the method of gathering assessment information, and the assessment criteria as defined by the learning outcomes and achievement indicators.

These activities are suggestions only, designed to provide guidance for teachers in planning instruction and assessment to meet the prescribed learning outcomes.

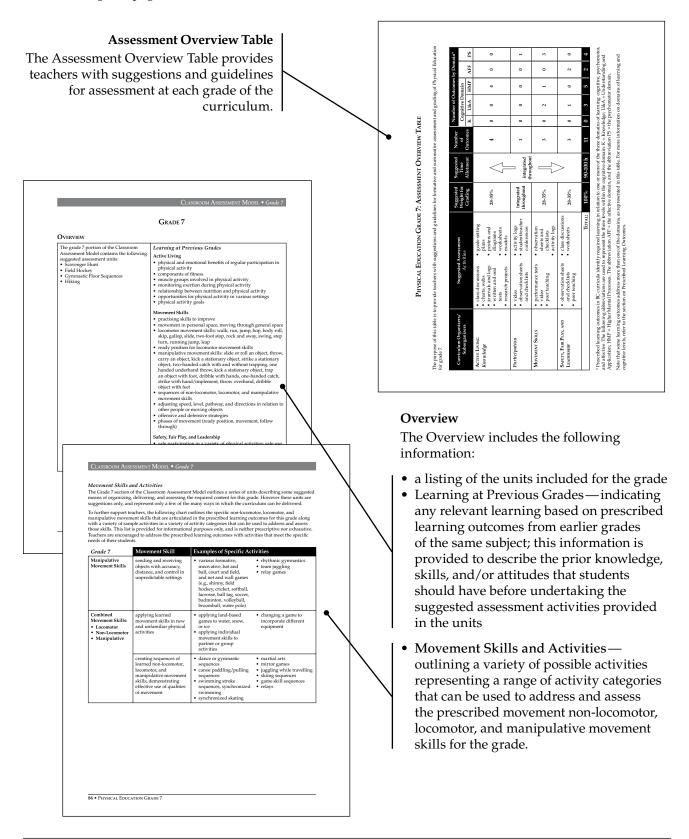
Assessment Instruments


Sample assessment instruments have been included at the end of each grade, and are provided to help teachers determine the extent to which students are meeting the prescribed learning outcomes. These instruments contain criteria specifically keyed to one or more of the suggested assessment activities contained in the units.

For additional assessment support, teachers can use the full-scale achievement indicators provided for each prescribed learning outcome in the Student Achievement section of this IRP as the basis of assessment rubrics.

USING THE CLASSROOM ASSESSMENT MODEL

The following two pages illustrate how all the elements of the Classroom Assessment Model relate to each other.





Prescribed Learning Outcomes

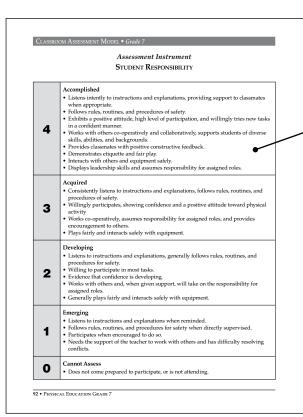
Prescribed learning outcomes are identified for each assessment unit.

Planning for Assessment

This section outlines any relevant background information to explain the context, opportunities for students to gain and practise learning, and suggestions for preparing the students for assessment.

Assessment Strategies

Corresponding to each activity outlined in "Planning for Assessment," this section describes the assessment task, the method of gathering assessment information, and the assessment criteria as defined by the learning outcome and achievement indicators.



Assessment Instruments

Sample assessment instruments are provided at the end of each grade, and contain criteria specifically keyed to one or more of the suggested assessment activities contained in the unit.



CLASSROOM ASSESSMENT MODEL

Grade 7

PHYSICAL EDUCATION GRADE 7: ASSESSMENT OVERVIEW TABLE

The purpose of this table is to provide teachers with suggestions and guidelines for formative and summative assessment and grading of Physical Education for grade 7.

Curriculum Organizers/ Suborganizers	Suggested Assessment Activities	ssessment ities	Suggested Weight for Grading	Suggested Time Allotment	Number of Outcomes	Num Cog	Number of Outcom	Number of Outcomes by Domain* Cognitive Domain	by Dom	ain*
			O			4	U&A	HMP	AFF	PS
ACTIVE LIVING Knowledge	 class discussions charts, webs journals and logs written and oral tests research projects 	 goals-setting plans posters and diagrams worksheets models 	28-35%		4	0	0	4	0	0
Participation	videoobservation sheets and checklists	activity logsstudent-teacherconferences	integrated throughout	 integrated throughout	1	0	0	0	0	1
Movement Skills	performance testsvideopeer teaching	observation sheets and checklistsactivity logs	28-35%		3	0	2	1	0	ю
Safety, Fair Play, and Leadership	 observation sheets and checklists peer teaching	class discussionsworksheets	28-35%	>	3	0	1	0	2	0
		TOTAL:	100%	90-100 h	11	0	3	5	2	4

^{*} Prescribed learning outcomes in BC curricula identify required learning in relation to one or more of the three domains of learning: cognitive, psychomotor, and affective. The following abbreviations are used to represent the three levels within the cognitive domain: K = Knowledge; U&A = Understanding and Application; HMP = Higher Mental Processes. The abbreviation AFF = the affective domain, and the abbreviation PS = the psychomotor domain.

Note that some learning outcomes address more than one of the domains, as represented in this table. For more information on domains of learning and cognitive levels, refer to the section on Prescribed Learning Outcomes.

Grade 7

OVERVIEW

The grade 7 portion of the Classroom Assessment Model contains the following suggested assessment units:

- Scavenger Hunt
- Field Hockey
- Gymnastic Floor Sequences
- Hiking

Learning at Previous Grades

Active Living

- physical and emotional benefits of regular participation in physical activity
- components of fitness
- muscle groups involved in physical activity
- monitoring exertion during physical activity
- relationship between nutrition and physical activity
- opportunities for physical activity in various settings
- physical activity goals

Movement Skills

- practising skills to improve
- movement in personal space, moving through general space
- locomotor movement skills: walk, run, jump, hop, body roll, skip, gallop, slide, two-foot stop, rock and sway, swing, step turn, running jump, leap
- ready position for locomotor movement skills
- manipulative movement skills: slide or roll an object, throw, carry an object, kick a stationary object, strike a stationary object, two-handed catch with and without trapping, one handed underhand throw, kick a stationary object, trap an object with foot, dribble with hands, one-handed catch, strike with hand/implement, throw overhand, dribble object with feet
- sequences of non-locomotor, locomotor, and manipulative movement skills
- adjusting speed, level, pathway, and directions in relation to other people or moving objects
- offensive and defensive strategies
- phases of movement (ready position, movement, follow through)

Safety, Fair Play, and Leadership

- safe participation in a variety of physical activities; safe use of equipment and facilities
- importance of warmup and cooldown
- fair play in physical activity
- leadership opportunities in physical activities

Movement Skills and Activities

The Grade 7 section of the Classroom Assessment Model outlines a series of units describing some suggested means of organizing, delivering, and assessing the required content for this grade. However these units are suggestions only, and represent only a few of the many ways in which the curriculum can be delivered.

To further support teachers, the following chart outlines the specific non-locomotor, locomotor, and manipulative movement skills that are articulated in the prescribed learning outcomes for this grade along with a variety of sample activities in a variety of activity categories that can be used to address and assess those skills. This list is provided for informational purposes only, and is neither prescriptive nor exhaustive. Teachers are encouraged to address the prescribed learning outcomes with activities that meet the specific needs of their students.

Grade 7	Movement Skill	Examples of Specific Activities		
Manipulative Movement Skills	sending and receiving objects with accuracy, distance, and control in unpredictable settings	various formative, innovative, bat and ball, court and field, and net and wall games (e.g., shinny, field hockey, cricket, softball, lacrosse, ball tag, soccer, badminton, volleyball, broomball, water polo)	rhythmic gymnasticsteam jugglingrelay games	
Combined Movement Skills: • Locomotor • Non-Locomotor • Manipulative	applying learned movement skills in new and unfamiliar physical activities	 applying land-based games to water, snow, or ice applying individual movement skills to partner or group activities 	changing a game to incorporate different equipment	
	creating sequences of learned non-locomotor, locomotor, and manipulative movement skills, demonstrating effective use of qualities of movement	 dance or gymnastic sequences canoe paddling/pulling sequences swimming stroke sequences, synchronized swimming synchronized skating 	 martial arts mirror games juggling while travelling skiing sequences game skill sequences relays 	

SUGGESTED ASSESSMENT UNITS

Scavenger Hunt

Prescribed Learning Outcomes

It is expected that students will:

ACTIVE LIVING (Participation)

A5 participate daily (e.g., five times a week) in a variety of moderate to vigorous physical activities that support their personal physical activity goals

MOVEMENT SKILLS

B1 apply learned movement skills in new and unfamiliar physical activities

SAFETY, FAIR PLAY, AND LEADERSHIP

- C1 apply safe procedures for specific physical activities
- C2 model fair play in all aspects of physical activity
- C3 model leadership in creating a positive climate for physical activity (e.g., mentoring, organizing, coaching)

PLANNING FOR ASSESSMENT

• Have students work in small groups to prepare a map of the school grounds with a set number of activities to be performed at specific locations (e.g., throwing and catching challenges, skipping, jumping, balancing, obstacle courses). Students will then lead their buddies from a younger grade through the course that they have designed. Discuss as a class the types of activities that would be appropriate for younger students. Throughout the scavenger hunt, students should assist the younger students with following the instructions and performing the physical activities at each station. Students must ensure that they choose safe controls and that they are not too difficult for the younger students to find.

Assessment Strategies

- Have students conduct a group self-assessment of their scavenger hunt project, assessing the extent to which they were able to
 - identify basic movement skills that can be used in a variety of activities (e.g., sending skills, receiving skills, locomotor movement skills)
 - apply learned skills in new and unfamiliar activities
 - model safe behaviours for peers and younger students
 - select appropriate warmup and cooldown routines for specific physical activities used in their scavenger hunt
 - adjust rules as necessary to meet needs of and be inclusive of younger participants
 - demonstrate fair play behaviours such as encouragement and respect for all participants
 - assist younger students in learning and applying movement skills in the scavenger hunt.

Criteria such as the ones outlined in the sample assessment instrument provided at the end of this grade (Student Responsibility) can be used as the basis for teacher assessment.

- The criteria outlined in *BC Performance Standards: Social Responsibility Grades 6 to 8* can be used to assess students in relation to
 - contributing to a safe and caring school environment (Section 1)
 - solving problems in peaceful ways (Section 2)
 - valuing diversity and defending human rights (Section 3).

BC Performance Standards are available online at www.bced.gov.bc.ca/perf_stands/

Field Hockey

Prescribed Learning Outcomes

It is expected that students will:

ACTIVE LIVING (Participation)

A5 participate daily (e.g., five times a week) in a variety of moderate to vigorous physical activities that support their personal physical activity goals

MOVEMENT SKILLS

- B1 apply learned movement skills in new and unfamiliar physical activities
- B2 demonstrate proper technique to send and receive objects with accuracy, distance, and control in unpredictable settings (e.g., kick an object varying distances, intercept an object from an opponent, pass an object to a moving partner)

SAFETY, FAIR PLAY, AND LEADERSHIP

C1 apply safe procedures for specific physical activities

PLANNING FOR ASSESSMENT

• Over the course of several lessons, introduce and provide opportunities for students to learn and practise floor hockey skills. Skills should include how to hit a ball with reasonable speed and accuracy; dribble, shoot, and pass; dribble and dodge away from oncoming opponent; approach and fairly tackle an opponent; and play a variety of offensive and defensive positions. Show videos of competitive field hockey games to reinforce skill development. Allow time for individual and group skill development. Use online and print resources to teach students about the proper safety considerations, equipment, and rules for formal field hockey. At the conclusion of the unit, provide an opportunity for students to apply their skills in a modified lead-up game of field hockey.

ASSESSMENT STRATEGIES

- Throughout the unit, use an observation sheet to assess students' abilities to
 - demonstrate knowledge of rules and regulations of field hockey
 - make connections between field hockey skills and comparable previously learned movement skills (e.g., offensive and defensive strategies, striking technique applied to travelling)
 - demonstrate an understanding of how concepts such as angle of projection, gravity, and speed affect control, distance, and accuracy when sending and receiving objects
 - demonstrate appropriate offensive and defensive strategies in passing an object with control and accuracy (e.g., "give and go," checking, moving into open space to receive a pass, moving toward goal or target, positioning)
 - select from varying methods of passing and receiving appropriate to the situation

Provide students with the same criteria for formative self-assessment.

As an extension, have students work in groups to create a poster, video, or other resource to teach field hockey skills and rules to another class.

Gymnastic Floor Sequences

Prescribed Learning Outcomes

It is expected that students will:

ACTIVE LIVING (Participation)

A5 participate daily (e.g., five times a week) in a variety of moderate to vigorous physical activities that support their personal physical activity goals

MOVEMENT SKILLS

- B1 apply learned movement skills in new and unfamiliar physical activities
- B3 perform sequences using learned non-locomotor, locomotor, and manipulative movement skills, demonstrating effective use of qualities of movement (e.g., speed, force, flow)

SAFETY, FAIR PLAY, AND LEADERSHIP

- C1 apply safe procedures for specific physical activities
- C2 model fair play in all aspects of physical activity

PLANNING FOR ASSESSMENT

• Challenge students to work in groups to create a gymnastics floor sequence. Review gymnastics skills they have learned (e.g., beginning and end poses, rolls and tumbling, jumping and leaping, balancing, turns, incorporating manipulatives such as ribbons or hoops). Discuss ways that these skills can be adapted for use in a sequence alone, with partners, and in groups.

Assessment Strategies

- Have students conduct a group peer assessment of each others' sequences. Criteria for assessment could include the extent to which they are able to
 - identify a range of basic movement skills that can be used in a variety of activities (e.g., beginning and end poses, rolls and tumbling, jumping and leaping, balancing, turns, incorporating manipulatives such as ribbons or hoops)
 - adapt individual movement skills to a group setting
 - incorporate transitions (e.g., rolls, turns, formation changes) in their sequences
 - demonstrate flow and smooth transitions between movements in sequence
 - perform synchronized movements
 - model safe behaviours throughout
 - select appropriate warmup and cooldown routines for the activity
 - demonstrate fair play behaviours such as encouragement and respect for all participants.

Hiking

Prescribed Learning Outcomes

It is expected that students will:

ACTIVE LIVING (Knowledge)

- A1 relate the effects of regular participation in a variety of types of physical activities to quality of life (e.g., stress reduction, prevents the onset of certain diseases, increased overall physical and emotional health)
- A2 analyse the relationship between personal nutrition choices and participation in physical activity
- A3 assess their heart rate during physical activity in relation to target heart rate zones
- A4 design a plan for achieving physical activity goals

ACTIVE LIVING (Participation)

A5 participate daily (e.g., five times a week) in a variety of moderate to vigorous physical activities that support their personal physical activity goals

SAFETY, FAIR PLAY, AND LEADERSHIP

- C1 apply safe procedures for specific physical activities
- C2 model fair play in all aspects of physical activity

continued next page

Hiking (continued)

PLANNING FOR ASSESSMENT

 Provide opportunities for research and discussion of what students would need to prepare for a day-long hike on a local trail.
 Invite guest speakers who have hiked the trail in question to talk about the safety requirements and the challenges and benefits associated with this particular hike.

Have students work in groups to prepare a plan for this particular hike, outlining

- nutritional requirements
- safety and equipment requirements
- emergency preparedness
- how to ensure that students of diverse abilities are able to participate fully.

Conduct pre-hike activities to allow students to test their readiness for the hike and set any relevant goals. Review how to monitor heart rate (e.g., referring to a chart or poster of target heart rate zones), and discuss how they can perform heart rate monitoring while hiking. Define the term aerobic activity, and explain how it contributes to cardiovascular health; brainstorm additional aerobic activities.

As an extension, have students complete a hike

on the same route again later in the year, and

compare their performance to the earlier hike.

ASSESSMENT STRATEGIES

- After the conclusion of the hike, have students complete a log of the hike experience, their enjoyment of it, and how it relates to their physical activity goals. Look for evidence that their logs articulate an ability to
 - describe the positive effects on emotional wellbeing of participation in physical activity (e.g., stress reduction, social interaction, enjoyment)
 - describe the positive effects on physical wellbeing of participation in physical activity
 - assess the extent to which they practise nutritional choices that contribute to physical activity and overall health
 - compare own heart rate before, during, and after aerobic activity to general target heart rate zones
 - identify and discuss factors that should be considered when creating a personal physical activity plan
 - set specific, measurable, and timely goals for physical activity
 - monitor their progress in their goals
 - apply familiar safety guidelines to new settings and activities
 - model safe behaviours in a variety of settings (e.g., on hikes—stay on path and behind leader)
 - select appropriate warmup and cooldown routines for specific physical activities (e.g., to warm up specific muscle groups used in the hike)
 - identify procedures to assist a person injured during a hike
 - demonstrate fair play behaviours such as encouragement and respect for all participants.
- Students can conduct a self-assessment of their abilities to
 - measure and compare heart rates
 - work toward meeting their fitness goals.

Assessment Instrument Student Responsibility

4	 Accomplished Listens intently to instructions and explanations, providing support to classmates when appropriate. Follows rules, routines, and procedures of safety. Exhibits a positive attitude, high level of participation, and willingly tries new tasks in a confident manner. Works with others co-operatively and collaboratively, supports students of diverse skills, abilities, and backgrounds. Provides classmates with positive constructive feedback. Demonstrates etiquette and fair play. Interacts with others and equipment safely. Displays leadership skills and assumes responsibility for assigned roles.
3	 Acquired Consistently listens to instructions and explanations, follows rules, routines, and procedures of safety. Willingly participates, showing confidence and a positive attitude toward physical activity Works co-operatively, assumes responsibility for assigned roles, and provides encouragement to others. Plays fairly and interacts safely with equipment.
2	 Developing Listens to instructions and explanations, generally follows rules, routines, and procedures for safety. Willing to participate in most tasks. Evidence that confidence is developing. Works with others and, when given support, will take on the responsibility for assigned roles. Generally plays fairly and interacts safely with equipment.
1	 Emerging Listens to instructions and explanations when reminded. Follows rules, routines, and procedures for safety when directly supervised. Participates when encouraged to do so. Needs the support of the teacher to work with others and has difficulty resolving conflicts.
0	Cannot Assess • Does not come prepared to participate, or is not attending.



LEARNING RESOURCES

his section contains general information on learning resources, and provides a link to the titles, descriptions, and ordering information for the recommended learning resources in the Physical Education K to 7 Grade Collections.

What Are Recommended Learning Resources?

Recommended learning resources are resources that have undergone a provincial evaluation process using teacher evaluators and have Minister's Order granting them provincial recommended status. These resources may include print, video, software, and CD-ROMs, games and manipulatives, and other multimedia formats. They are generally materials suitable for student use, but may also include information aimed primarily at teachers.

Information about the recommended resources is organized in the format of a Grade Collection. A Grade Collection can be regarded as a "starter set" of basic resources to deliver the curriculum. In many cases, the Grade Collection provides a choice of more than one resource to support curriculum organizers, enabling teachers to select resources that best suit different teaching and learning styles. Teachers may also wish to supplement Grade Collection resources with locally approved materials.

What Kinds of Resources Are Found in a Grade Collection?

The Grade Collection charts list the recommended learning resources by media format, showing links to the curriculum organizers and suborganizers. Each chart is followed by an annotated bibliography. Teachers should check with suppliers for complete and up-to-date ordering information. Most suppliers maintain web sites that are easy to access.

Physical Education K to 7 Grade Collections

The Grade Collections for Physical Education K to 7 include both newly recommended learning resources, as well as relevant resources previously recommended for prior versions of the Physical Education K to 7 curriculum. The ministry updates the Grade Collections on a regular basis as new resources are developed and evaluated.

How Can Teachers Choose Learning Resources to Meet Their Classroom Needs?

Teachers must use either:

- provincially recommended resources
 OR
- resources that have been evaluated through a local, board-approved process.

Prior to selecting and purchasing new learning resources, an inventory of resources that are already available should be established through consultation with the school and district resource centres. The ministry also works with school districts to negotiate cost-effective access to various learning resources.

What Are the Criteria Used to Evaluate Learning Resources?

The Ministry of Education facilitates evaluation of learning resources that support BC curricula, and that will be used by teachers and/or students for instructional and assessment purposes. Evaluation criteria focus on content, instructional design, technical considerations, and social considerations.

Additional information concerning the review and selection of learning resources is available from the ministry publication, *Evaluating*, *Selecting and Managing Learning Resources: A Guide* (Revised 2002) www.bced.gov.bc.ca/irp/resdocs/esm_guide.pdf

What Funding is Available for Purchasing Learning Resources?

As part of the selection process, teachers should be aware of school and district funding policies and procedures to determine how much money is available for their needs. Funding for various purposes, including the purchase of learning resources, is provided to school districts. Learning resource selection should be viewed as an ongoing process that requires a determination of needs, as well as long-term planning to co-ordinate individual goals and local priorities.

LEARNING RESOURCES

Physical Education K to 7 Grade Collections

The Grade Collections for Physical Education K to 7 include both newly recommended learning

resources, as well as relevant resources previously recommended for prior versions of the Physical Education K to 7 curriculum. The ministry updates the Grade Collections on a regular basis as new resources are developed and evaluated.

Please check the following web site for the most current list of recommended learning resources in the Grade Collections for each IRP:

www.bced.gov.bc.ca/irp_resources/lr/resource/gradcoll.htm



GLOSSARY

GLOSSARY

This glossary defines selected terms used in this Integrated Resource Package as they pertain to Physical Education K to 7. It is provided for clarity only, and is not intended to be an exhaustive list of terminology related to the topics in this curriculum.



active transportation

Includes cycling, skating (e.g., skateboards, inline skates, scooters), and walking. Regular use of active transportation is one strategy for maintaining a healthy, active lifestyle.

aerobic activity

Any physical activity sufficient in intensity that requires the heart and lungs to increase their work for sustained periods of time. Aerobic activity develops *cardiovascular endurance*. Examples of aerobic activity include running and jogging, cycling, lap swimming, speed skating, cross-country skiing, stair-stepping, jazzercize, hip-hop, rope jumping, rowing, hockey, basketball, etc.

alternative environment activities

In the context of this IRP, refers to activities that take place primarily outside the school grounds. Examples of alternative environments include swimming pools (e.g., swimming, diving, water games), ice rinks (e.g., figure skating, speed skating, ice hockey), bodies of water (e.g., canoeing, kayaking, sailboarding), parks and wilderness areas (e.g., hiking, rock climbing, snowshoeing, cross-country skiing), and other community recreational facilities (e.g., horseback riding, snowboarding, sledding, curling).



cardiovascular endurance

Also known as "aerobic endurance" or "cardiorespiratory endurance," refers to the ability of the heart and lungs to sustain moderate to intense activity for extended periods without undue stress to the body. Cardiovascular endurance is a component of fitness.

cooldown

A series of slow, stretching activities at the conclusion of a lesson or following more active movement. Cooldown routines help students' heart rates return to normal and facilitate a transition to the next task. See also *warmup*.

components of fitness

The interrelated characteristics that determine a person's physical conditioning. See *muscular strength and endurance, cardiovascular endurance,* and *flexibility.*



dynamic balance

Balance while moving. Students can demonstrate dynamic balance in activities such as gymnastics, skating, dance, formative games (e.g., follow-the-leader), etc.

F

fair play

Formerly known as "good sportsmanship," includes skills and behaviours such as abiding by the rules, encouragement, co-operation, respect for diverse skill and ability levels, displaying emotions and reactions appropriately, etc.

flexibility

The range and ease of movement at a joint or series of joints. Flexibility is a component of fitness.

G

gymnastics

In the context of physical education, refers to a wide variety of activities that develop skills and abilities such as balance, flexibility, co-ordination, body and space awareness, and rolls and tumbling. Included in this activity category are educational themes gymnastics (e.g., shape, balance, takeoff and landing, weight transfer, flight), acrobatic gymnastics (e.g., tumbling, balancing, mini-trampoline), rhythmic gymnastics (e.g., ribbon, ball, hoop), and apparatus/artistic gymnastics (e.g., floor exercises, parallel bars, balance beam and benches)

I

implement

A tool used in physical activity to send, block, or receive an object (e.g., tennis, badminton, or squash racquet; baseball or cricket bat; hockey or lacrosse stick). See also *manipulative movement*.

L

locomotor movement skills

Movement skills that incorporate travelling across the floor or surface. Examples of locomotor movements include walking, running, skipping, galloping, and body rolls.

M

manipulative movement skills

Movement skills involving the handling and control of objects primarily with the hands (e.g., throwing, catching, carrying, dribbling) or feet (e.g., kicking, dribbling, trapping). Manipulative movement skills may also involve the use of specific *implements*.

muscular strength and endurance

Refers to the amount of force that a muscle or group of muscles can exert and the ability of the muscle to continue to exert force over a period of time. Muscular strength and endurance is a component of fitness.

N

non-locomotor movement skills

Movements performed on-the-spot or in place, without travelling across the floor or surface. Examples of non-locomotor movements include creating shapes with the body (e.g., by curling, twisting, crouching), pulling, pushing, turning, rocking, and swinging.

P

pathway

The course on the floor or ground along which a person moves during a physical activity. Pathways can be straight, curved, zigzag, spiral, circular, wavy, geometric shapes, etc.

physical activity

In the broadest sense, refers to any body movement that expends energy. To achieve certain components of the physical education curriculum, however, physical activity must be "moderate to vigorous." Moderate physical activities are those that increase the heart rate. Vigorous physical activities raise the heart rate and sustain the increase over time. Vigorous physical activities are *aerobic* in nature.

predictable setting

Refers to activity where the speed, level, and direction are constant, such as activities with a stationary target or partner.

Q

qualities of movement

Attributes of a movement skill that contribute to its efficiency or aesthetic appeal. Examples of qualities of movement include speed, force, time or speed, and flow.

R

ready position

Adopting an appropriate stance of preparation for the upcoming activity (e.g., weight balanced over both feet, eyes up and focussed on the task, hands ready).

S

static balance

Balance while stationary. Students can demonstrate static balance in activities such as gymnastics, formative games (e.g., Simon Says), and non-locomotor movement skills such as creating shapes with their bodies.

Τ

tracking

Following a moving object (e.g., ball, other players) with the eyes. Tracking is a skill that helps students anticipate future movement and achieve greater accuracy.

U

unpredictable setting

Refers to activities where the speed, level, and/or direction are variable, such as activities with a moving target or against an opponent.

W

warmup

A structured series of movements to increase heart rate and circulation, to mobilize joints and muscles that will be used in forthcoming activity, and to encourage concentration and body awareness. Examples of warmup activities include slow stretches, running on the spot, sprints, etc.